



► T-Mobile Arena, Las Vegas, Nevada Host site of the 2023 Pac-12 Men's Basketball Tournament



▶ In its first year at T-Mobile Arena in 2017, the event set records for highest-attended quarterfinal session (18,153, Session 4), highest-ever single-session attendance (19,224, Session 5), and total all-session attendance (86,910).



PAC-12 TOURNAMENT HISTORY



The Pac-12 Tournament enters its 11th year in Las Vegas, and seventh at T-Mobile Arena. The Tournament will get underway on Wednesday, March 8 and conclude with the championship game on Saturday, March 11.

The Pac-12 Networks will broadcast all four men's games on Wednesday, three of the four men's quarterfinals on Thursday, and one semifinal on Friday. Meanwhile, one quarterfinal, one semifinal and the championship will air on ESPN.

The Conference previously held a 10-team postseason tournament from 1987-90. On October 23, 2000, the Conference CEO Group/Council voted to reinstate a men's basketball tournament following the 2002 season.

The original Pac-10 Tournament was inaugurated following the 1986-87 season at UCLA's Pauley Pavilion where the host UCLA Bruins captured the first Pac-10 postseason title. Subsequent Tournaments were held at Arizona's McKale Center (1988), the Great Western Forum in Los Angeles (1989), and Arizona State's University Activity Center (1990). Arizona's Sean Elliott was tabbed the Most Outstanding Player in 1988 and again in 1989 as he led the Wildcats to a pair of Conference crowns. Arizona captured its third Pac-10 crown following the 1990 season, which happened to mark the end of the first run of the Pac-10 Tournament.

Arizona made it four in a row with the return of the Pac-10 Tournament in 2002. It was the first year in an 11-year run with the Los Angeles STAPLES Center serving as host of the league's postseason tournament. The WIIdcats' streak ended the next year as Oregon captured its first tournament crown in 2003.

In 2004, Stanford nearly ran the table in the regular season, finishing league play with a 17-1 record. Its only loss came at Washington in the last game of the season. However, the Cardinal retaliated with a 77-66 victory over Washington in the championship game to capture the school's first-ever postseason conference crown. In 2005, it was Washington's turn. For the fourth consecutive year, a different school cut down the nets on Saturday as the Huskies claimed their first Tournament crown with an 81-72 victory over Arizona.

The UCLA Bruins were the fifth different team over five seasons to capture the Tournament title with their 71-52 victory over California in the 2006 championship game. What was different about the 2006 Pacific Life Tournament? It was the first time since the Pac-10 resurrected the league tournament that all 10 teams participated. In the previous four tournaments, only the top eight teams qualified for the Pac-10 Tournament.

Oregon returned to the award stand in 2007 with its' 81-57 victory over USC in the championship game. A then-record 84,477 fans attended the four-day Tournament. UCLA returned to the victory stand in 2008 with its 67-64 win over Stanford, catapulting the Bruins to their third consecutive NCAA Final Four appearance.

In 2009, USC became the lowest seeded team to win the Pac-10 Tournament. The Trojans entered tournament play as the No. 6 seed, then proceeded to knock off No. 3 California and No. 2 UCLA to reach the championship game. It was the fourth time USC played in the championship game, but this time it came out victorious with a 66-63 win over No. 4 Arizona State to win the Pac-10 Tournament crown.

Washington raised the championship hardware for the second time with a 79-75 win over California in the 2010 Tournament, then successfully defended its crown with a thrilling 77-75 overtime victory over Arizona in 2011 as Husky guard Isaiah Thomas nailed the game-winner at the buzzer. Thomas earned his second Tournament Most Outstanding Player honors, joining former Arizona All-American Sean Elliott as the only two-time recipients of the award.

In 2012, the league's postseason tournament grew from nine to 11 games with the addition of expansion members Colorado and Utah. And it was the Colorado Buffaloes who ran the table, becoming the first team in the league's postseason history to win four games in four days to capture the 2012 Pac-12 Tournament title. Carlon Brown, the Pac-12 Tournament's Most Outstanding Player, led the Buffaloes with 15.8 points and 4.8 rebounds as Colorado earned the Pac-12's automatic berth in the NCAA Tournament. The 2012 Tournament marked the last year of an 11-year run for STAPLES Center.

Viva Las Vegas! The Pac-12 moved the 2013 Tournament location to the bright lights of Las Vegas and the MGM Grand Garden Arena. The Oregon Ducks knocked off the Pac-12 regular season champion UCLA Bruins, 78-69, to capture their third Tournament crown. The Ducks were the fifth different school in a six-year span to win the Pac-12 Championship.

UCLA responded with its fourth Tournament crown in 2014. The Bruins knocked off regular season champion Arizona, 74-71, before a capacity crowd.

After a 13-year hiatus, the Arizona Wildcats returned to the award stand with its 80-52 win over Oregon in 2015. It was their fifth apperance in the championship game since they last claimed the Tournament crown in 2002, but Arizona captured the title in fine fashion with the largest margin of victory ever in the championship game.

The 2016 edition featured a first - the first time in Conference tournament history that the better seeds held through the entire event. Top seeded Oregon averaged its prior year championship-game loss to Arizona with a 95-89 overtime triumph in the semifinals. The Ducks then left no doubt and set a new tourney mark with a 31-point title game rout of No. 2 seed Utah, 88-57, to claim their second title in four years and fourth in program history.

In the tournament's debut in T-Mobile Arena in 2017, No. 2 seed Arizona avenged a regular-season loss to top seeded Oregon to capture the Pac-12 Championship, 83-80. The event set records for highest-attended quarterfinal session (18,153, Session 4), highest-ever single-session attendance (19,224, Session 5), and total all-session attendance (86,910). (NOTE: Arizona later vacated 2017 title due to NCAA penalty)


The Wildcats repeated in 2018 behind singular performances from Deandre Ayton, the league's Player and Freshman of the Year as well as the eventual No. 1 pick in the 2018 NBA Draft. Ayton averaged 24.7 points and 12.7 rebounds in three games, including 32 points and 14 rebounds in the semifinals and 32 points and 18 boards in a title game triumph over No. 2 seed USC. He was the clear choice as the tourney's Most Outstanding Player, which cemented his legacy as the most decorated rookie in league history. (*NOTE: Arizona later vacated 2018 title due to NCAA penalty*)

Oregon again made history in 2019, becoming the first team to defeat the tourney's top three seeds en route to the Conference title. The sixth seeded Ducks equaled Colorado's 2012 feat of four wins in four days - including wins over No. 3 Utah, No. 2 Arizona State and No. 1 Washington - thanks to a stout defense that allowed just 57.0 points per game.

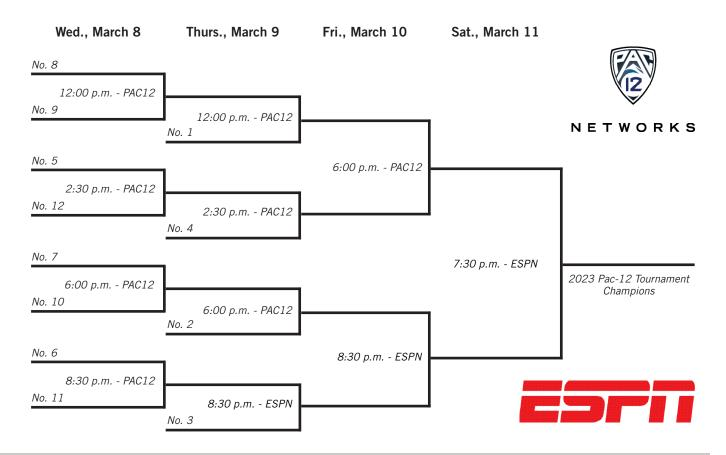
An exciting first day of the 2020 tournament - which featured a buzzer-beating finish and all-time Conference record for threes made in the opener and a pair of double-digit seed upsets in the night session - was wiped out as the event was canceled due to the COVID-19 pandemic. Regular-season champion Oregon was to serve as the league's automatic NCAA Tournament entrant, a role it never played as the postseason was also canceled. Officially, the four contests played in the event count, but no champion was declared.

The Conference tournament was played to completion in 2021, though without fans due to the ongoing pandemic and without Arizona as a result of its self-imposed postseason ban. No. 5 seed Oregon State, which had been picked 12th in the league's preseason media poll, rolled off three wins to win its first league tourney title, igniting an eventual run to the NCAA Elite Eight.

After becoming the first team to win 18 regular-season league games in Conference history (thanks to an expanded 20-game schedule), top seed Arizona completed its record 2022 campaign with three wins in Vegas to claim its record eighth Pac-12 Tournament title. Head coach Tommy Lloyd, the eventual Associated Press National Coach of the Year, joined UCLA's Steve Alford (2014) as the only coaches to win the Pac-12 Tourney in their debut seasons.



Arizona's Matt Muehlebach, the 1990 Tournament co-MVP. The only player ever to post at triple-double in Tournament history with 10 points, 11 rebounds and 10 assists vs. USC on March 9, 1990.



PAC-12 TOURNAMENT STRUCTURE-SEEDING AND TIE-BREAKING PROCEDURES

Seeding: The seedings and pairings shall be determined upon completion of regular season play on Saturday, March 4. The won-lost percentage record of the teams in regular season Conference play will determine tournament seedings. The team with the best won-lost percentage in Conference play will be seeded #1, the next best won-lost percentage in Conference play will be seeded #2, and so forth through all the seeds.

Tie-Breakers: Tie breaking procedures for determining all tournament seeding will be:

1. Two-team tie

- a. Results of head-to-head competition during the regular season.
- b. Each team's record (won-lost percentage, regardless of number of regular-season meetings [1-0 is same as 2-0; 0-1 is same as 0-2]) vs. the team occupying the highest position in the final regular standings, and then continuing down through the standings until one team gains an advantage.

When arriving at another group of tied teams while comparing records, use each team's record (won-lost percentage) against the collective tied teams as a group (prior to that group's own tie-breaking procedure), rather than the performance against individual tied teams.

- c. Won-lost percentage against all Division I opponents.
- d. Coin toss conducted by the Commissioner or designee.

2. Multiple-team tie

- a. Results (won-lost percentage) of collective head-to-head competition during the regular season among the tied teams.
- b. If more than two teams are still tied, each of the tied team's record (won-lost percentage) vs. the team occupying the highest position in the final regular season standings, and then continuing down through the standings, eliminating teams with inferior records, until one team gains an advantage.

When arriving at another group of tied teams while comparing records, use each team's record (won-lost percentage) against the collective tied teams as a group (prior to that group's own tie-breaking procedure), rather than the performance against individual tied teams.

If at any point the multiple-team tie is reduced to two teams, the two-team tie-breaking procedure will be applied.

- c. Won-lost percentage against all Division I opponents.
- d. Coin toss conducted by the Commissioner or designee.



PAC-12 TOURNAMENT SUMMARY

1987 PAC-10 TOURNAMENT Pauley Pavilion - Los Angeles

Session 1 - Thur., March 5 Game 1: (8) ASU 76, (9) WSU 60 Game 2: (7) ORE 51, (10) USC 49 Attendance: 4,851

Session 2 - Fri., March 6 Game 3: (4) CAL 64, (5) OSU 57 Game 4: (1) UCLA 99, ASU 83 Attendance: 8,918

Session 3 - Fri., March 6 Game 5: (3) WASH 86, (6) STAN 71 Game 6: ORE 72, (2) ARIZ 63 Attendance: 5,424

Session 4 - Sat., March 7 Game 7: UCLA 75, CAL 68 Game 8: WASH 70, ORE 56 Attendance: 9,352

Session 5 - Sun., March 8 Game 9: UCLA 76, WASH 64 Attendance: 9,117

1988 PAC-10 TOURNAMENT McKale Center - Tucson, Ariz.

Session 1 - Thur., March 10 Game 1: (9) CAL 75, (8) USC 59 Game 2: (10) WASH 96, (7) ASU 82 Attendance:12,635

Session 2 - Fri., March 11 Game 3: (4) STAN 88, (5) ORE 67 Game 4: (1) ARIZ 88, CAL 64 Attendance: 13,436

Session 3 - Fri., March 11 Game 5: (2) OSU 80, WASH 61 Game 6: (6) WSU 73, (3) UCLA 71 Attendance: 13,061

Session 4 - Sat., March 12 Game 7: ARIZ 97, STAN 83 Game 8: OSU 74, WSU 68, 20T Attendance: 13,549

Session 5 - Sun., March 13 Game 9: ARIZ 93, OSU 67 Attendance: 13,796

1989 PAC-10 TOURNAMENT Great Western Forum - Los Angeles

Session 1 - Thur., March 9 Game 1: (8) WSU 78, (9) ORE 56 Game 2: (10) USC 94, (7) ASU 82 Attendance: 4,830

Session 2 - Fri., March 10 Game 3: (4) OSU 79, (5) CAL 66 Game 4: (1) ARIZ 62, WSU 54 Attendance: 7,195

Session 3 - Fri., March 10 Game 5: (2) STAN 66, USC 61 Game 6: (3) UCLA 64, (6) WASH 54 Attendance: 9,001

Session 4 - Sat., March 11 Game 7: ARIZ 98, OSU 87 Game 8: STAN 95, UCLA 86 Attendance: 10,565

Session 5 - Sun., March 12 Game 9: ARIZ 73, STAN 51 Attendance: 10,403

1990 PAC-10 TOURNAMENT University Activity Center - Tempe, Ariz.

Session 1 - Thur., March 8 Game 1: (8) ASU 57, (9) WASH 51 Game 2: (7) USC 85, (10) WSU 68 Attendance: 4,567

Session 2 - Fri., March 9 Game 3: (4) UCLA 94, (5) ORE 76 Game 4: ASU 83, (1) OSU 75 Attendance: 4,380

Session 3 - Fri., March 9 Game 5: (2) ARIZ 80, USC 57 Game 6: (6) STAN 77, (3) CAL 61 Attendance: 8,079

Session 4 - Sat., March 10 Game 7: UCLA 79, ASU 78 Game 8: ARIZ 85, STAN 61 Attendance: 10,989

Session 5 - Sun., March 11

Game 9: ARIZ 94, UCLA 78 Attendance: 8,037 2002 PAC-10 TOURNAMENT

STAPLES Center - Los Angeles

Session 1 - Thur., March 7 Game 1: (1) ORE 86, (8) WASH 64 Game 2: (4) USC 103, (5) STAN 78 Attendance: 12,096

Session 2 - Thur., March 7 Game 3: (2) ARIZ 73, (7) ASU 56 Game 4: (3) CAL 67, (6) UCLA 61 Attendance: 17,839

Session 3 - Fri., March 8 Game 5: USC 89, ORE 78 Game 6: ARIZ 90, CAL 78 Attendance: 18.887

Session 4 - Sat., March 9 Game 7: ARIZ 81, USC 71 Attendance: 18,997

2003 PAC-10 TOURNAMENT STAPLES Center - Los Angeles

Session 1 - Thur., March 13 Game 1: (8) UCLA 96, (1) ARIZ 89 (OT) Game 2: (5) ORE 83, (4) ASU 82 Attendance: 14.441

Session 2 - Thur., March 13 Game 3: (7) USC 79, (2) STAN 74 Game 4: (3) CAL 69, (6) OSU 46 Attendance: 15.048

Session 3 - Fri., March 14 Game 5: ORE 75, UCLA 74 Game 6: USC 79, CAL 62 Attendance: 16,689

Session 4 - Sat., March 15 Game 7: ORE 74, USC 66 Attendance: 17,485

2004 PAC-10 TOURNAMENT STAPLES Center - Los Angeles

Session 1 - Thur., March 11 Game 1: (1) STAN 68, (8) WSU 47 Game 2: (5) ORE 87, (4) CAL 82 Attendance: 13,270

Session 2 - Thur., March 11 Game 3: (2) WASH 91, (7) UCLA 83 Game 4: (3) ARIZ 79, (6) USC 76 Attendance: 14,689

Session 3 - Fri., March 12 Game 5: STAN 70, ORE 63 Game 6: WASH 90, ARIZ 85 Attendance: 15,754

Session 4 - Sat., March 13 Game 7: STAN 77, WASH 66 Attendance: 16,413

2005 PAC-10 TOURNAMENT STAPLES Center - Los Angeles

Session 1 - Thur., March 10 Game 1: (1) ARIZ 88, (8) CAL 63 Game 2: (5) OSU 79, (4) UCLA 72 Attendance: 14,014

Session 2 - Thur., March 10 Game 3: (2) WASH 95, (7) ASU 90 (0T) Game 4: (3) STAN 60, (6) WSU 58 Attendance: 14,393

Session 3 - Fri., March 11 Game 5: ARIZ 90, OSU 59 Game 6: WASH 66, STAN 63 Attendance: 15,068

Session 4 - Sat., March 12 Game 7: WASH 81, ARIZ 72 Attendance: 18,672

2006 PAC-10 TOURNAMENT STAPLES Center - Los Angeles

Session 1 - Wed., March 8 Game 1: (9) OSU 66, (8) ASU 63 Game 2: (7) ORE 66, (10) WSU 55 Attendance: 7,936

Session 2 - Thur., March 9 Game 3: (4) ARIZ 73, (5) STAN 68 Game 4: (1) UCLA 79, OSU 47 Attendance: 15,144

Session 3 - Thur., March 9 Game 5: (3) CAL 82, (6) USC 67 Game 6: (7) ORE 84, (2) WASH 73 Attendance: 15,321

Session 4 - Fri., March 10 Game 7: UCLA 71, ARIZ 59 Game 8: CAL 91, ORE 87 (20T) Attendance: 17,856

Session 5 - Sat., March 12 Game 9: UCLA 71, CAL 52 Attendance: 18,544

2007 PAC-10 TOURNAMENT STAPLES Center - Los Angeles

Session 1 - Wed., March 7 Game 1: (8) CAL 70, (9) OSU 51 Game 2: (7) WASH 59, (10) ASU 51 Attendance: 15,119

Session 2 - Thur., March 8 Game 3: (4) ORE 69, (5) ARIZ 50 Game 4: (8) CAL 76, (1) UCLA 69 (OT) Attendance: 16,318

Session 3 - Thur., March 8 Game 5: (3) USC 83, (6) STAN 79 (OT) Game 6: (2) WSU 74, WASH 64 Attendance: 16.585

Session 4 - Fri., March 9 Game 7: ORE 81, CAL 63 Game 8: USC 70, WSU 61 Attendance: 18,196

Session 5 - Sat., March 10 Game 9: ORE 81, USC 57 Attendance: 18,259

2008 PAC-10 TOURNAMENT STAPLES Center - Los Angeles

Session 1 - Wed., March 12 Game 1: (9) CAL 84, (8) WASH 81 Game 2: (7) ARIZ 87, (10) OSU 56 Attendance: 11,642

Session 2 - Thur., March 13 Game 3: (4) USC 59, (5) ASU 55 Game 4: (1) UCLA 88, CAL 66 Attendance: 17,194

Session 3 - Thur., March 13 Game 5: (3) WSU 75, (6) ORE 70 Game 6: (2) STAN 75, ARIZ 64 Attendance: 16,442

Session 4 - Fri., March 14 Game 7: UCLA 57, USC 54 Game 8: STAN 75, WSU 68 Attendance: 18,997

Session 5 - Sat., March 15 Game 9: UCLA 67, STAN 64 Attendance: 17,534

2009 PAC-10 TOURNAMENT STAPLES Center - Los Angeles

Session 1 - Wed., March 11 Game 1: (9) STAN 62, (8) OSU 54 Game 2: (7) WSU 62, (10) ORE 40 Attendance: 10,964

Session 2 - Thur., March 12 Game 3: (4) ASU 68, (5) ARIZ 56 Game 4: (1) WASH 85, STAN 73 Attendance: 14,732

Session 3 - Thur., March 12 Game 5: (6) USC 79, (3) CAL 75 Game 6: (2) UCLA 64, WSU 53 Attendance: 16,271

Session 4 - Fri., March 13 Game 7: ASU 75, WASH 65 Game 8: USC 65, UCLA 55 Attendance: 18,497

Session 5 - Sat., March 14 Game 9: USC 66, ASU 63 Attendance: 16,988

2010 PAC-10 TOURNAMENT STAPLES Center - Los Angeles

Session 1 - Wed., March 10 Game 1: (8) ORE 82, (9) WSU 80 (OT) Attendance: 6,090

Session 2 - Thur., March 11 Game 2: (5) UCLA 75, (4) ARIZ 69 Game 3: (1) CAL 90, ORE 74 Attendance: 12,125

Session 3 - Thur., March 11 Game 4: (7) STAN 70, (2) ASU 61 Game 5: (3) WASH 59, (6) OSU 52 Attendance: 12,255

Session 4 - Fri., March 12 Game 6: CAL 85, UCLA 72 Game 7: WASH 79, STAN 64 Attendance: 15.971

Session 5 - Sat., March 13 Game 8: WASH 79, CAL 75 Attendance: 15,851

2011 PAC-10 TOURNAMENT STAPLES Center - Los Angeles

Session 1 - Wed., March 9 Game 1: (9) OSU 69, (8) STAN 67 Game 2: (7) ORE 76, (10) ASU 69 Attendance: 7,814

Session 2 - Thur., March 10 Game 3: (4) USC 70, (5) CAL 56 Game 4: (1) ARIZ 78, (9) OSU 69 Attendance: 10,782

Session 3 - Thur., March 10 Game 5: (7) ORE 76, (2) UCLA 59 Game 6: (3) WASH 89, (6) WSU 87 Attendance: 12,191

Session 4 - Fri., March 11 Game 7: (1) ARIZ 67, (4) USC 62 Game 8: (3) WASH 69, (7) ORE 51 Attendance: 13,190

Session 5 - Sat., March 12 Game 9: (3) WASH 77, (1) ARIZ 75 (OT) Attendance: 12,074

2012 PAC-12 TOURNAMENT STAPLES Center - Los Angeles

Session 1 - Wed., March 7 Game 1: (9) OSU 69, (8) WSU 64 Game 2: (5) UCLA 55, (12) USC 40 Attendance: 5,973

Session 2 - Wed., March 7 Game 3: (7) STAN 85, (10) ASU 65 Game 4: (6) COLO 53, (11) UTAH 41 Attendance: 6,747

Session 3 - Thur., March 8 Game 5: (9) OSU 86, (1) WASH 84 Game 6: (4) ARIZ 66, (5) UCLA 58 Attendance: 8,780

Session 4 - Thur., March 8 Game 7: (2) CAL 77, (7) STAN 71 Game 8: (6) COLO 63, (3) ORE 62 Attendance: 9,317

Session 5 - Fri., March 9 Game 9: (4) ARIZ 72, (9) OSU 61 Game 10: (6) COLO 70, (2) CAL 59 Attendance: 11,615

Session 6 - Sat., March 10 Game 11: (6) COLO 53, (4) ARIZ 51 Attendance: 11,197

2013 PAC-12 TOURNAMENT MGM Grand Garden Arena - Las Vegas, Nev.

Session 1 - Wed., March 13 Game 1: (9) ASU 89, (8) STAN 88 (OT) Game 2: (5) COLO 74, (12) OSU 68 Attendance: 7,451

Session 2 - Wed., March 13 Game 3: (10) UTAH 69, (7) USC 66 Game 4: (6) WASH 64, (11) WSU 62 Attendance: 8,566

Session 3 - Thur., March 14 Game 5: (1) UCLA 86, (9) ASU 84 Game 6: (4) ARIZ 66, (5) COLO 58 Attendance: 12,915

Session 4 - Thur., March 14 Game 7: (10) UTAH 79, (2) CAL 69 (OT) Game 8: (3) ORE 80, (6) WASH 77 (OT) Attendance: 10,566

Session 5 - Fri., March 15 Game 9: (1) UCLA 68, (4) ARIZ 66 Game 10: (3) ORE 64, (10) UTAH 45 Attendance: 13,151

Session 6 - Sat., March 16 Game 11: (3) ORE 78, (1) UCLA 69 Attendance: 11,101

2014 PAC-12 TOURNAMENT MGM Grand Garden Arena - Las Vegas, Nev.

Session 1 - Wed., March 12 Game 1: (8) UTAH 67, (9) WASH 61 Game 2: (5) COLO 59, (12) USC 56 Attendance: 8,734

Session 2 - Wed., March 12 Game 3: (7) ORE 88, (10) OSU 74 Game 4: (6) STAN 74, (11) WSU 63 Attendance: 9,047

Session 3 - Thur., March 13 Game 5: (1) ARIZ 71, (8) UTAH 39 Game 6: (5) COLO 59, (4) CAL 56 Attendance: 12,916

Session 4 - Thur., March 13 Game 7: (2) UCLA 82, (7) ORE 63 Game 8: (6) STAN 79, (3) ASU 58 Attendance: 12,916

Session 5 - Fri., March 14 Game 9: (1) ARIZ 63, (5) COLO 43 Game 10: (2) UCLA 84, (6) STAN 59 Attendance: 12,916

Session 6 - Sat., March 15 Game 11: (2) UCLA 75, (1) ARIZ 71 Attendance: 12,916

2015 PAC-12 TOURNAMENT MGM Grand Garden Arena - Las Vegas, Nev.

Session 1 - Wed., March 11 Game 1: (8) CAL 84, (9) WSU 59 Game 2: (12) USC 67, (5) ASU 64 Attendance: 9,024

Session 2 - Wed., March 11 Game 3: (10) COLO 78, (7) OSU 71 Game 4: (6) STAN 71, (11) WASH 69 Attendance: 9,875

Session 3 - Thur., March 12 Game 5: (1) ARIZ 73, (8) CAL 51 Game 6: (4) UCLA 96, (12) USC 70 Attendance: 12,916

Session 4 - Thur., March 12 Game 7: (2) ORE 93, (10) COLO 85 Game 8: (3) UTAH 80, (6) STAN 56 Attendance: 12,916

Session 5 - Fri., March 13 Game 9: (1) ARIZ 70, (4) UCLA 64 Game 10: (2) ORE 67, (3) UTAH 64 Attendance: 12,916

Session 6 - Sat., March 14 Game 11: (1) ARIZ 80, (2) ORE 52 Attendance: 12,916

2016 PAC-12 TOURNAMENT MGM Grand Garden Arena - Las Vegas, Nev.

Session 1 - Wed., March 9 Game 1: (8) WASH 81, (9) STAN 68 Game 2: (5) COLO 80, (12) WSU 56 Attendance: 12,916

Session 2 - Wed., March 9 Game 3: (7) USC 95, (10) UCLA 71 Game 4: (6) OSU 75, (11) ASU 66 Attendance: 12,916

Session 3 - Thur., March 10 Game 5: (1) ORE 83, (8) WASH 77 Game 6: (4) ARIZ 82, (5) COLO 78 Attendance: 12,916

Session 4 - Thur., March 10 Game 7: (2) UTAH 80, (7) USC 72 Game 8: (3) CAL 76, (6) OSU 68 Attendance: 12,916

Session 5 - Fri., March 11 Game 9: (1) ORE 95, (4) ARIZ 89 (0T) Game 10: (2) UTAH 82, (3) CAL 78 (0T) Attendance: 12,916

Session 6 - Sat., March 12 Game 11: (1) ORE 88, (2) UTAH 57 Attendance: 12,916 2017 PAC-12 TOURNAMENT T-Mobile Arena - Las Vegas, Nev.

Session 1 - Wed., March 8 Game 1: (8) ASU 98, (9) STAN 88 (OT) Game 2: (5) CAL 67, (12) OSU 62 Attendance: 7,846

Session 2 - Wed., March 8 Game 3: (7) COLO 73, (10) WSU 63 Game 4: (6) USC 78, (11) WASH 73 Attendance: 9,978

Session 3 - Thur., March 9 Game 5: (1) ORE 80, (8) ASU 57 Game 6: (5) CAL 78, (4) UTAH 75 Attendance: 12,782

Session 4 - Thur., March 9 Game 7: (2) ARIZ 92, (7) COLO 78 Game 8: (3) UCLA 76, (6) USC 74 Attendance: 18,153

Session 5 - Fri., March 10 Game 9: (1) ORE 73, (5) CAL 65 Game 10: (2) ARIZ 86, (3) UCLA 75 Attendance: 19,224

Session 6 - Sat., March 11 Game 11: (2) ARIZ 83, (1) ORE 80 % Attendance: 18,927 % - Arizona vacated title due to NCAA penalty

2018 PAC-12 TOURNAMENT T-Mobile Arena - Las Vegas, Nev.

Session 1 - Wed., March 7 Game 1: (8) COLO 97, (9) ASU 85 Game 2: (5) STAN 76, (12) CAL 58 Attendance: 8,619

Session 2 - Wed., March 7 Game 3: (10) OSU 69, (7) WASH 66 (OT) Game 4: (6) ORE 64, (11) WSU 62 (OT) Attendance: 10,458

Session 3 - Thur., March 8 Game 5: (1) ARIZ 83, (8) COLO 67 Game 6: (4) UCLA 88, (5) STAN 77 Attendance: 15,182

Session 4 - Thur., March 8 Game 7: (2) USC 61, (10) OSU 48 Game 8: (6) ORE 68, (3) UTAH 66 Attendance: 13,194

Session 5 - Fri., March 9 Game 9: (1) ARIZ 78, (4) UCLA 67 (OT) Game 10: (2) USC 74, (6) ORE 54 Attendance: 16,596

Session 6 - Sat., March 10 Game 11: (1) ARIZ 75, (2) USC 61 % Attendance: 16,501 % - Arizona vacated title due to NCAA penalty

2019 PAC-12 TOURNAMENT T-Mobile Arena - Las Vegas, Nev.

Session 1 - Wed., March 13 Game 1: (8) USC 78, (9) ARIZ 65 Game 2: (5) COLO 56, (12) CAL 51 Attendance: 9,748

Session 2 - Wed., March 13 Game 3: (7) UCLA 79, (10) STAN 72 Game 4: (6) ORE 84, (11) WSU 51 Attendance: 8,876

Session 3 - Thurs., March 14 Game 5: (1) WASH 78, (8) USC 75 Game 6: (5) COLO 73, (4) OSU 58 Attendance: 10,556

Session 4 - Thurs., March 14 Game 7: (2) ASU 83, (7) UCLA 72 Game 8: (6) OREGON 66, (3) UTAH 54 Attendance: 13,012

Session 5 - Fri., March 15 Game 9: (1) WASH 66, (5) COLO 61 Game 10: (6) ORE 79, (2) ASU 75 (OT) Attendance: 13,955

Attendance: 12,916 Session 6 - Sat., March 16 Game 11: (6) ORE 68, (1) WASH 48 Attendance: 12,877

2020 PAC-12 TOURNAMENT T-Mobile Arena - Las Vegas, Nev.

Session 1 - Wed., March 11 Game 1: (8) OSU 71, (9) UTAH 69 Game 2: (5) ARIZ 77, (12) WASH 70 Attendance: 8,048

Session 2 - Wed., March 11 Game 3: (10) CAL 63, (7) STAN 51 Game 4: (11) WSU 82, (6) COLO 68 Attendance: 7,452

*Remainder of tournament canceled due to COVID-19 Pandemic

Session 3 - Thurs., March 12 Game 5: (1) ORE vs. (8) OSU - Canceled Game 6: (4) USC vs. (5) ARIZ - Canceled

Session 4 - Thurs., March 12 Game 7: (2) UCLA vs. (10) CAL - Canceled Game 8: (3) ASU vs. (11) WSU - Canceled

Session 5 - Fri., March 13 Game 9: Canceled Game 10: Canceled

Session 6 - Sat., March 14 Game 11: Canceled

2021 PAC-12 TOURNAMENT T-Mobile Arena - Las Vegas, Nev.

Wed., March 10 Game 1: (8) ASU 64, (9) WSU 59 Game 2: (7) UTAH 98, (10) WASH 95 Game 3: (11) CAL 76, (6) STAN 58

Thurs., March 11 Game 4: (1) ORE 91, (8) ASU 73 Game 5: (5) OSU 83, (4) UCLA 79 (OT) Game 6: (2) USC 91, (7) UTAH 85 (2OT) Game 7: (3) COLO 61, (11) CAL 58

Fri., March 12 Game 8: (5) OSU 75, (1) ORE 64 Game 9: (3) COLO 72, (2) USC 70

Sat., March 13 Game 10: (5) OSU 70, (3) COLO 68

2022 PAC-12 TOURNAMENT T-Mobile Arena - Las Vegas, Nev.

Wed., March 9 Game 1: (9) STAN 71, (8) ASU 70 Game 2: (5) ORE 86, (12) OSU 72 Game 3: (7) WSU 66, (10) CAL 59 Game 4: (6) WASH 82, (11) UTAH 70

Thurs., March 10 Game 5: (1) ARIZ 84, (9) STAN 80 Game 6: (4) COLO 80, (5) ORE 69 Game 7: (2) UCLA 75, (7) WSU 65 Game 8: (3) USC 65, (6) WASH 61

Fri., March 11 Game 9: (1) ARIZ 82, (4) COLO 72 Game 10: (2) UCLA 69, (3) USC (59)

Sat., March 12 Game 11: (1) ARIZ 84, (2) UCLA 76



TOURNAMENT RECORDS - INDIVIDUAL

POINTS

Half: 25 Klay Thompson, Washington State vs. Washington, Mar. 10, 2011 (2nd) Game: 43 Klay Thompson, Washington State vs. Washington, Mar. 10, 2011 Tournament: 83 Reggie Miller, UCLA, 1987 (3 games)

FIELD GOALS

Game: 15 Reggie Miller, UCLA vs. Arizona State, Mar. 6, 1987 (15-of 20) 15 Klay Thompson, Washington State vs. Washington, Mar. 10, 2011 (15-of-29) Tournament: 31 Deandre Ayton, Arizona, 2018 (3 games)

FIELD GOAL ATTEMPTS

Game: 29 Klay Thompson, Washington State vs. Washington, Mar. 10, 2011 (15-of-29) Tournament: 60 Brook Lopez, Stanford, 2008 (25-of-60, 3 games)

FIELD GOAL PERCENTAGE

Game (min 10 made): 1.000 Bryce Taylor, Oregon vs. USC, Mar. 10, 2007 (11-of-11) Tournament (min 15 made): .833 Ivan Rabb, California, 2016 (15-of-18, 2 games)

THREE-POINT FIELD GOALS

Game: 11 Alfonso Plummer, Utah vs. Oregon State, March 11, 2020 (11-of-16) Tournament: 14 Chamberlain Oguchi, Oregon, 2006 (14-of-38, 3 games)

THREE-POINT FIELD GOAL ATTEMPTS

Game: 16 Gabe York, Arizona vs. Oregon, March 11, 2016 (7-of-16); Torian Graham, Arizona State vs. Oregon, March 9, 2017 (7-of-16); Alfonso Plummer, Utah vs. Oregon State, March 11, 2020 (11-of-16)
 Tournament: 38 Chamberlain Oguchi, Oregon, 2006 (14-of-38, 3 games)

THREE-POINT FIELD GOAL PERCENTAGE

Game (min 3 made): 1.000 9 times. Last, Grant Mullins, California vs. Oregon, Mar. 10, 2017 (5-of-5) Tournament (min 5 made): 1.000 Delon Wright, Utah, 2015 (5-of-5, 2 games)

FREE THROWS

Game: 15 Sean Elliott, Arizona vs. Stanford, Mar. 12, 1988 (15-of-16); Jared Cunningham, Oregon State vs. Stanford, Mar. 9, 2011

Tournament: 30 Leon Powe, California, 2006 (30-of-41, 3 games)

FREE THROW ATTEMPTS

Game: 20 Jared Cunningham, Oregon State vs. Stanford, Mar. 9, 2011 (15-of-20) Tournament: 41 Leon Powe, California, 2006 (30-of-41, 3 games)

FREE THROW PERCENTAGE

Game (min 10 made): 1.000 Ethan Thompson, OSU vs. UCLA, March 11, 2021 (11-11); Allonzo Trier, ARIZ vs. COLO, March 8, 2018 (10-10); Jason Gardner, ARIZ vs. ASU, March 7, 2003 (12-12); Adam Keefe, STAN vs. CAL, March 9, 1990 (10-10); Eric Knox, OSU vs. WSU, March 12, 1988 20T (10-10)

Tournament (min 15 made): 1.000, Jerome Randle, CAL, 2010 (16-of-16, 3 games)

REBOUNDS

Game: 20 Leon Powe, California vs. USC, Mar. 9, 2006

Offensive, Game: 11 Trevor Wilson, UCLA vs. Arizona, Mar. 11, 1990 (17 total)

Defensive, Game: 15 Gary Payton II, Oregon State vs. California, March 10, 2016 (17 total); Kyle Anderson, UCLA vs. Arizona, Mar. 15, 2014 (15 total); Leon Powe, California vs. USC, Mar. 9, 2006 (20 total)

Tournament: 41 André Roberson, Colorado, 2012 (4 games); 38 Deandre Ayton, Arizona, 2018 (3 games)

PERSONAL FOULS

Tournament: 15 Austin Dufault, Colorado, 2012 (4 games); 13 Keith Balderston, Oregon, 1987 (3 games); Sven Meyer, Oregon, 1987 (3 games); Jordan Bell, Oregon, 2015 (3 games)

DISQUALIFICATIONS

Tournament: 2 Bryant Walton, California, 1988; Gyorgy Goloman, UCLA, 2018 (2 games); 2 Jordan Bell, Oregon, 2015 (3 games)

ASSISTS

Game: 12 David Girley, Oregon vs. Washington, Mar. 7, 1987; Matt Othick, Arizona vs. UCLA, Mar. 11, 1990; Isaiah Thomas, Washington vs. Oregon, Mar. 11, 2011

Tournament: 30 Isaiah Thomas, Washington, 2011 (3 games)

STEALS

Game: 7 James Harden, Arizona State vs. USC, Mar. 13, 2008 Tournament: 10 Jordan McLaughlin, USC, 2018 (3 games)

BLOCKED SHOTS

Game: 6 Josh Huestis, Stanford vs. Arizona State, Mar. 13, 2013; Malik Dime, Washington vs. USC, Mar. 8, 2017; Francis Okoro, Oregon vs. Utah, March 14, 2019; Oumar Ballo, Arizona vs. UCLA, March 12, 2022


Tournament: 10 Evan Mobley, USC, 2021 (2 games); 10 Kenny Wooten, Oregon, 2019 (4 games); 9 Sean Rooks, Arizona, 1990 (3 games); Kingsley Okoroh, California, 2017 (3 games)

TURNOVERS


Game: 10 Jordan McLaughlin, USC vs. Oregon, March 9, 2018 Tournament: 15 Jordan Farmar, UCLA, 2006 (3 games)

MINUTES

Game: 50 Earl Martin and Gary Payton, Oregon State vs. Washington State, Mar. 12, 1988 (2 OT) Tournament: 138 Payton Pritchard, Oregon, 2019 (4 games); 126 Earl Martin, Oregon State, 1988 (3 games)



Klay Thompson, Washington State



Reggie Miller, UCLA – 1987 Pac-10 Tournament Most Outstanding Player

POINTS

- Most, Game: 103 USC vs. STAN (78), Mar. 7, 2002
- Most, Half: 60 WASH vs. UTAH (51), March 10, 2021 (2nd half)
- Most, Both Teams, Game: 193 UTAH (98) vs. WASH (95), March 10, 2021
- Fewest, Game: 39 UTAH vs. ARIZ, Mar. 13, 2014
- Fewest, Half: 13 UTAH vs. ARIZ (34), Mar. 13, 2014 (1st)
- Fewest, Both Teams, Game: 94 COLO (53) vs. UTAH (41), Mar. 7, 2012
- Largest Margin, Game: 33 ORE (84) vs. WSU (51), March 13, 2019
- Most, Tournament: 297 ORE, 2019 (4 games); 278 ARIZ, 1988 (3 games)
- Fewest Allowed, Tournament (min 3 games): 157 ARIZ, 2014
- Biggest Margin, Tournament: 69 ORE, 2019 (297-228, 4 games); 64 ARIZ, 1988 (278-214, 3 games)

FIELD GOALS

- Most, Game: 39 UCLA vs. ASU, Mar. 6, 1987 (39-of-71)
- Most, Both Teams, Game: 70 UCLA (39) vs. ASU (31), Mar. 6, 1987; ARIZ (37) vs. OSU (33), Mar. 11, 1989
- Most, Tournament: 107 ORE, 2019 (107-231, 4 games); 97 ARIZ, 2005 (97-of-178, 3 games)
- Fewest, Game: 12 UTAH vs. ARIZ, Mar. 13, 2014 (12-of-47)
- Fewest, Both Teams, Game: 29 COLO (15) vs. UTAH (14), Mar. 7, 2012
- Fewest Allowed, Tournament (min 3 games): 74 ORE, 2019 (74-of-214, 4 games); 52 ARIZ, 2014 (52-of-156, 3 games)

FIELD GOAL ATTEMPTS

Most, Game: 88 ARIZ vs. UCLA, Mar. 13, 2003 (33-of-88) (0T) Most, Both Teams, Game: 157 UCLA (69) vs. ARIZ (88), Mar. 13, 2003 (0T) Most, Tournament: 231 ORE, 2019 (4 games); 207 UCLA, 1990 (3 games) Fewest, Game: 28 STAN vs. ARIZ, Mar. 12, 1989 (19-of-28) Fewest, Both Teams, Game: 73 STAN (28) vs. ARIZ (45), Mar. 12, 1989 Fewest Allowed, Tournament (min 3 games): 144 ORE, 2018 (68-of-144, 3 games)

FIELD GOAL PERCENTAGE

Highest, Game: .683 CAL vs. USC, Mar. 10, 1988 (28-of-41) Highest, Both Teams, Game: .589 ARIZ (24-of-45) vs. STAN (19-of-28), Mar. 12, 1989 Highest, Tournament (3 games): .587 STAN, 1989 (74-of-126, 3 games) (2 games): .563 WSU, 1988 (49-of-87) Lowest, Game: .255 UTAH vs. ARIZ, Mar. 13, 2014 (12-of-47)

Lowest, Both Teams, Game: .315 UCLA (19-of-56) vs. USC (15-of-52), Mar. 7, 2012 Lowest Allowed, Tournament (3 games): .329 ARIZ, 1990 (68-of-207, 3 games)

THREE-POINT FIELD GOALS

Most, Game: 16 COLO vs. ARIZ, March 11, 2022
Most, Both Teams, Game: 26 STAN (15) vs. ASU (11), March 13, 2012 (OT); COLO (13) vs. ASU (13), March 7, 2018
Most, Tournament: 34 ORE, 2007 (34-of-65, 3 games), 2007
Fewest, Game: 0, Six times. Last, WSU vs. ORE, Mar. 11, 2009 (0-of-6)

Fewest, Both Teams, Game: 0 ORE vs. USC, Mar. 5, 1987

Fewest Allowed, Tournament (min 3 games): 6 WASH, 1987 (6-of-18, 3 games)

THREE-POINT FIELD GOAL ATTEMPTS

Most, Game: 36 ARIZ vs. UCLA, Mar. 13, 2003 Most, Both Teams, Game: 60 ORE (28) vs. WSU (32), March 13, 2019 Most, Tournament: 82 ORE, 2019 (30-82, 4 games); 79 ORE, 2006 (28-of-79, 3 games) Fewest, Game: 1 WASH vs. ASU, Mar. 8, 1990 (0-of-1) Fewest, Both Teams, Game: 8 CAL (4) vs. OSU (4), Mar. 6, 1987 Fewest Allowed, Tournament (min 3 games): 18 WASH, 1987 (6-of-18, 3 games)

THREE-POINT FIELD GOAL PERCENTAGE

Highest, Game: .800 STAN vs. UCLA, Mar. 11, 1989 (4-of-5)

Highest, Both Teams, Game: .591 ORE (10-of-16) vs. OSU (3-of-6), Mar. 12, 2014 (13-of-22)

Highest, Tournament (3 games): .538 ARIZ, 1988 (21-of-39); STAN, 1989 (7-of-13) (2 games): .548 WSU, 2008 (17-of-31)

- Lowest, Game: .000 ORE vs. WSU, Mar. 9, 1989 (0-of-11); WASH vs. ASU, Mar. 8, 1990 (0-of-1); WSU vs. ORE, Mar. 11, 2009 (0-of-6)
- Lowest, Both Teams, Game: .000 ORE (0-of-4) vs. USC (0-of-6), Mar. 5, 1987 (0-of-10) Lowest Allowed, Tournament (min 3 games): .190 ORE, 1987 (8-of-42, 3 games)

FREE THROWS

- Most, Game: 33 CAL vs. ORE, Mar. 10, 2006 (2 OT) (33-of-43)
- Most, Both Teams, Game: 54 USC (29) vs. UTAH (25), March 11, 2021
- Most, Tournament: 81 ARIZ, 1988 (81-of-103, 3 games)

Fewest, Game: 0 WASH vs. STAN, Mar. 11, 2015 (0-of-3)

Fewest, Both Teams, Game: 11 OSU (6) vs. CAL (5), Mar. 13, 2003; ORE (6) vs. ARIZ (5), Mar. 8, 2007; ORE (7) vs. USC (4), Mar. 10, 2007; WASH (0) vs. STAN (11), Mar. 11, 2015

Fewest Allowed, Tournament (min 3 games): 22 ARIZ, 2002 (22-of-39, 3 games)

FREE THROW ATTEMPTS

- Most, Game: 44 ARIZ vs. COLO, Mar. 10, 2016 (32-of-44); STAN vs. UCLA, Mar. 11, 1989 (25-of-44)
- Most, Both Teams, Game: 71 ARIZ (39) vs. STAN (32), Mar. 10, 1990
- Most, Tournament: 105 ARIZ, 1990 (79-of-105, 3 games)

Fewest, Game: 1 STAN vs. ASU, Mar. 13, 2013 (1-of-1)

Fewest, Both Teams, Game: 17 WASH (3) vs. STAN (14), Mar. 11, 2015

Fewest Allowed, Tournament (min 3 games): 32 USC, 2018 (24-of-32, 3 games)

FREE THROW PERCENTAGE

Highest, Game: 1.000 USC vs. ORE, Mar. 8, 2002 (22-of-22) Highest, Both Teams, Game: .902 WASH (17-of-18) vs. CAL (20-of-23), Mar. 13, 2010 Highest, Tournament (3 games): .852 CAL, 2010 (52-of-61) (2 games): .872 UCLA, 2017 (34-of-39) Lowest, Game: .000 WASH (0-of-3) vs. STAN, Mar. 11, 2015 Lowest, Both Teams, Game: .492 OSU (17-of-32) vs. WASH (12-of-27), Mar. 8, 2012 Lowest Allowed, Tournament (min 3 games): .564 ARIZ, 2002 (22-of-39, 3 games) REBOUNDS Most, Game: 56 ARIZ vs. USC, Mar. 9, 1990 Most, Both Teams, Game: 97 UCLA (49) vs. STAN (48), March 13, 2019; COLO (55) vs. ORE (42), March 10, 2022

Most, Tournament: 149 ARIZ, 1990 (3 games)

Fewest, Game: 15 STAN vs. ARIZ, Mar. 12, 1989; USC vs. CAL, Mar. 9, 2006

- Fewest, Both Teams, Game: 38 STAN (15) vs. ARIZ (23), Mar. 12, 1989
- Largest Margin, Game: 25 CAL (40) vs. USC (15), Mar. 9, 2006
- Largest Margin, Tournament: 49 COLO, 2019 (123-74, 3 games)

Fewest Allowed, Tournament (min 3 games): 74 COLO, 2019 (3 games)

ASSISTS

Most, Game: 23 ARIZ vs. OSU, Mar. 11, 1989; STAN vs. ASU, Mar. 8, 2017
 Most, Both Teams, Game: 42 ARIZ (22) vs. OSU (20), Mar. 13, 1988
 Most, Tournament: 56 ARIZ, 1990 (3 games)
 Fewest, Game: 3 ORE vs. WSU, March 9, 1989; OSU vs. ARIZ, March 12, 2008; ORE vs. WSU, March 11, 2009; CAL vs. STAN, March 7, 2018

Fewest, Both Teams, Game: 12 COLO (6) vs. ARIZ (6), Mar. 10, 2012

Fewest Allowed, Tournament (min 3 games): 16 UCLA, 2006 (3 games)

STEALS

- Most, Game: 15 USC vs. WASH, Mar. 8, 2017
- Most, Both Teams, Game: 24 UCLA (14) vs. USC (10), Mar. 13, 2009

Most, Tournament: 36 ORE, 2019 (4 games); 31 ORE, 2016; WASH, 2019 (3 games) Fewest, Game: 0 ARIZ vs. ORE, Mar. 11, 2017

Fewest, Both Teams, Game: 4 USC (3) vs. ARIZ (1), March 9, 2002; WSU (2) vs. CAL (2), March 11, 2015; ASU (1) vs. ORE (3), March 9, 2017; COLO (1) vs. ASU (3), March 7, 2018

Fewest Allowed, Tournament (min 3 games): 3 ORE, 2017 (3 games)

BLOCKED SHOTS

Most, Game: 11 ORE vs. ARIZ, Mar. 11, 2016; ARIZ vs. COLO, Mar. 10, 2016; ARIZ vs. UCLA, March 12, 2022

Most, Both Teams, Game: 17 ASU (7) vs. ORE (10), March 15, 2019

Most, Tournament (min 3 games): 23 ORE, 2019 (4 games); 19 ORE, 2016; ARIZ, 1989 (3 games)

Fewest, Game: 0 Many times. Last, UTAH vs. OSU, March 11, 2020

Fewest, Both Teams, Game: 0 CAL (0) vs. USC (0), Mar. 10, 1988 Fewest Allowed, Tournament (min 3 games): 1 ARIZ, 1988 (3 games)

PERSONAL FOULS

Most, Game: 42 ORE vs. UCLA, Mar. 9, 1990 Most, Both Teams, Game: 68 ORE (42) vs. UCLA (26), Mar. 9, 1990 Fewest, Game: 8 STAN vs. WSU, Mar. 11, 2005 Fewest, Both Teams, Game: 20 ARIZ (10) vs. CAL (10), Mar. 10, 2005 Most, Tournament: 75 ORE, 2019 (4 games); 63 ARIZ, 2017 (3 games) Fewest, Tournament (min 3 games): 38 USC, 2018

DISQUALIFICATIONS

Most, Game: 4 CAL vs. ARIZ, Mar. 11, 1988; UCLA vs. STAN, Mar. 11, 1989 Most, Both Teams, Game: 5 ORE (2) vs. ARIZ (3), Mar. 6, 1987; WASH (2) vs. ASU (3), Mar. 10, 2005

Most, Tournament: 5 CAL, 1988 (2 games)



POINTS

- 43 Klay Thompson, WSU vs. WASH, Mar. 10, 2011
- 41 Leon Powe, CAL vs. ORE, Mar. 10, 2006 (2 OT)
- 39 Reggie Miller, UCLA vs. ASU, Mar. 6, 1987
- 37 Salim Stoudamire, ARIZ vs. WASH, Mar. 12, 200536 Isaac Hamilton, UCLA vs. USC, Mar. 12, 2015
- 35 Alfonso Plummer, UTAH vs. OSU, March 11, 2020
- 34 Jahii Carson, ASU vs. STAN, Mar. 13, 2013 (OT)
- Aaron Holiday, UCLA vs. STAN, March 8, 2018
- 32 6 times. Last, Deandre Ayton, ARIZ vs. USC, March 10, 2018

FIELD GOALS

- 15 Klay Thompson, WSU vs. WASH, Mar. 10, 2011 (15-of-29) Reggie Miller, UCLA vs. ASU, Mar. 6, 1987 (15-of-20)
- 14 Jahii Carson, ASU vs. STAN, Mar. 13, 2013 (14-of-22) Leon Powe, CAL vs. ORE, Mar. 10, 2006 (14-of-17, 2 0T) Deandre Ayton, ARIZ vs. USC, March 10, 2018 (14-of-20)
- Isaac Hamilton, UCLA vs. USC, Mar. 12, 2015 (13-of-22)
 Trevor Wilson, UCLA vs. ARIZ, Mar. 11, 1990 (13-of-27)
 Deandre Ayton, ARIZ vs. UCLA, March 9, 2018 (13-of-16, OT)
- 12 10 times. Last, Spencer Jones, STAN vs. ARIZ, March 10, 2022 (12-of-18)

FIELD GOAL ATTEMPTS

- 29 Klay Thompson, WSU vs. WASH, Mar. 10, 2011 (15-of-29)
- 28 Anthony Pendleton, USC vs. STAN, Mar. 10, 1989 (8-of-28) Tajuan Porter, ORE vs. WSU, Mar. 10, 2010 (12-of-28)
- 27 Trevor Wilson, UCLA vs. ARIZ, Mar. 11, 1990 (13-of-27)
- Torian Graham, ASU vs. ORE, Mar. 9, 2017 (12-of-25)
 Aaron Holiday, UCLA vs. STAN, March 8, 2018 (12-of-25)
 Alonzo Verge Jr., ASU vs. ORE, March 11, 2021 (12-of-25)
 Terrell Brown Jr., WASH vs. USC, March 10, 2022 (9-of-25)
- 24 Gary Payton, OSU vs. ASU, Mar. 9, 1990 (12-of-24) Brook Lopez, STAN vs. ARIZ, Mar. 13, 2008 (9-of-24)

FIELD GOAL PERCENTAGE (min. 7 made)

- 1.000 Bryce Taylor, ORE vs. USC, Mar. 10, 2007 (11-of-11)
- 1.000 Travis Wear, UCLA vs. STAN, Mar. 14, 2014 (8-of-8)
- 1.000 Jordan Hill, ARIZ vs. OSU, Mar. 12, 2008 (7-of-7)
- .917 Anthony Cook, ARIZ vs. OSU, Mar. 11, 1989 (11-of-12)
- .917 Kyle Kuzma, UTAH vs. USC, Mar. 10, 2016 (11-of-12)
- .909 Channing Frye, ARIZ vs. CAL, Mar. 10, 2005 (10-of-11)
- .900 Salim Stoudamire, ARIZ vs. USC, Mar. 9, 2002 (9-of-10)

THREE-POINT FIELD GOALS

- 11 Alfonso Plummer, UTAH vs. OSU, March 11, 2020 (11-of-16)
- Klay Thompson, WSU vs. WASH, Mar. 10, 2011 (8-of-14)
 Gabe York, ARIZ vs. ORE, Mar. 11, 2016 (7-of-16)
 Isaac Hamilton, UCLA vs. USC, Mar. 12, 2015 (7-of-9)
 Jeremy Green, STAN vs. OSU, Mar. 9, 2011 (7-of-15)
 Salim Stoudamire, ARIZ vs. WASH, Mar. 12, 2005 (7-of-13)
 Bryce Taylor, ORE vs. USC, Mar. 10, 2007 (7-of-7)
 Torian Graham, ASU vs. ORE, Mar. 9, 2017 (7-of-16)
 Elijah Brown, ORE vs. UTAH, March 8, 2018 (7-of-12)
 Jonah Mathews, USC vs. ORE, March 9, 2018 (7-of-9)

THREE-POINT FIELD GOAL ATTEMPTS

- 16 Gabe York, ARIZ vs. ORE, Mar. 11, 2016 Torian Graham, ASU vs. ORE, Mar. 9, 2017 Alfonso Plummer, UTAH vs. OSU, March 11, 2020
- 15 Jeremy Green, STAN vs. OSU, Mar. 9, 2011
- Klay Thompson, WSU vs. WASH, Mar. 10, 2011 (8-of-14)
 Anthony Pendleton, USC vs. STAN, Mar. 10, 1989 (6-of-14)
 Mike Redhair, ASU vs. WASH, Mar. 8, 1990 (5-of-14)
 Chamberlain Oguchi, ORE vs. WASH, Mar. 9, 2006 (6-of-14)
 Derek Low, WSU vs. USC, Mar. 9, 2007 (5-of-14)

THREE-POINT FIELD GOAL PERCENTAGE (min. 3 made)

Bryce Taylor, ORE vs. USC, Mar. 10, 2007 (7-of-7) Grant Mullins, CAL vs. ORE, Mar. 9, 2017 (5-of-5) Luke Ridnour, ORE vs. UCLA, Mar. 14, 2003 (4-of-4) Delon Wright, UTAH vs. STAN, Mar. 12, 2015 (4-of-4) Greg Hill, WASH vs. STAN, Mar. 6, 1987 (3-of-3) Matt Muehlebach, ARIZ vs. UCLA, Mar. 11, 1990 (3-of-3) Elston Turner, WASH vs. STAN, Mar. 12, 2009 (3-of-3) Mike Anderson, WASH vs. STAN, Mar. 11, 2015 (3-of-3) Jabari Bird, CAL vs. WSU, Mar. 11, 2015 (3-of-3)

FREE THROWS

- 15 Jared Cunningham, OSU vs. STAN, Mar. 9, 2011 (15-of-20) Sean Elliott, ARIZ vs. STAN, Mar. 12, 1988 (15-of-16)
- Reggie Miller, UCLA vs. CAL, Mar. 7, 1987 (13-of-15) Leon Powe, CAL vs. ORE, Mar. 10, 2006 (13-of-18) Bennedict Mathurin, ARIZ vs. UCLA, March 12, 2022 (13-of-15)
- 12 Jason Gardner, ARIZ vs. ASU, Mar. 7, 2002 (12-of-12) Jesse Perry, ARIZ vs. UCLA, Mar. 8, 2012 (12-of-13) Solomon Hill, ARIZ vs. UCLA, Mar. 8, 2012 (12-of-14) Tyler Bey, COLO vs. WASH, March 15, 2019 (12-of-14)

FREE THROW ATTEMPTS

- 20 Jared Cunningham, OSU vs. STAN, Mar. 9, 2011 (15-of-20)
- 18 Leon Powe, CAL vs. ORE, Mar. 10, 2006 (13-of-18)
- 17 Leon Powe, CAL vs. USC, Mar. 9, 2006 (12-of-17)
- 16 Sean Elliott, ARIZ vs. STAN, Mar. 12, 1988 (15-of-16)
- Sean Elliott, ARIZ vs. ORE, Mar. 6, 1987 (10-of-15) Reggie Miller, UCLA vs. CAL, Mar. 7, 1987 (13-of-15) Tony Wroten, WASH vs. OSU, Mar. 8, 2012 (9-of-15) Bennedict Mathurin, ARIZ vs. UCLA, March 12, 2022 (13-of-15)

FREE THROW PERCENTAGE (min. 9 made)

 1.000 Jason Gardner, ARIZ vs. ASU, Mar. 7, 2002 (12-of-12) Ethan Thompson, OSU vs. UCLA, March 11, 2021 (11-of-11) Eric Knox, OSU vs. WSU, Mar. 12, 1988 (2 OT) (10-of-10) Adam Keefe, STAN vs. CAL, Mar. 9, 1990 (10-of-10) Allonzo Trier, ARIZ vs. COLO, March 8, 2018 (10-of-10) 9-of-9 8 times. Last, Quade Green, WASH vs. UTAH, March 10, 2021

REBOUNDS

- 20 Leon Powe, CAL vs. USC, Mar. 9, 2006
- 18 Ike Diogu, ASU vs. ORE, Mar. 13, 2003
- Deandre Ayton, ARIZ vs. USC, March 10, 2018 17 Gary Payton II, OSU vs. CAL, Mar. 10, 2016
- Trevor Wilson, UCLA vs. ARIZ, Mar. 11, 1990 Thomas Welsh, UCLA vs. ARIZ, March 9, 2018 Nick Rakocevic, USC vs. WASH, March 14, 2019
- 16 6 times. Last, Jabari Walker, COLO vs. ORE, March 10, 2022

ASSISTS

- 12 Isaiah Thomas, WASH vs. ORE, Mar. 11, 2011 David Girley, ORE vs. WASH, Mar. 7, 1987 Matt Othick, ARIZ vs. UCLA, Mar. 11, 1990
- 11 T.J. McConnell, ARIZ vs. UCLA, Mar. 13, 2015 Abdul Gaddy, WASH vs. WSU, Mar. 13, 2013 Isaiah Thomas, WASH vs. WSU, Mar. 10, 2011 Brandon Granville, USC vs. STAN, Mar. 7, 2002 McKinley Wright IV, COLO vs. ASU, March 7, 2018 Jacob Young, ORE vs. OSU, March 9, 2022
- Pooh Richardson, UCLA vs. WSU, Mar. 11, 1988 Gary Payton, OSU vs. ARIZ, Mar. 12, 1988 Reggie Moore, WSU vs. OSU, Mar. 7, 2012 Tyrone Wallace, CAL vs. OSU, Mar. 10, 2016

STEALS

- 7 James Harden, ASU vs. USC, Mar. 13, 2008
- 6 Jared Cunningham, OSU vs. ARIZ, Mar. 10, 2011
- Malcolm Armstead, ORE vs. WASH, Mar. 11, 2011
- 5 16 times. Last, Eugene Omoruyi, ORE vs. OSU, March 12, 2021

BLOCKED SHOTS

Josh Huestis, STAN vs. ASU, Mar. 13, 2013
 Malik Dime, WASH vs. USC, Mar. 8, 2017
 Francis Okoro, ORE vs. UTAH, March 14, 2019
 Oumar Ballo, ARIZ vs. UCLA, March 12, 2022

5 10 times. Last, Dishon Jackson, WSU vs. CAL, March 9, 2022



POINTS

- 83 Reggie Miller, UCLA, 1987 (3 games)
- 80 Leon Powe, CAL, 2006 (3 games)
- 74 Joseph Young, ORE, 2015 (3 games) Deandre Ayton, ARIZ, 2018 (3 games)
- 71 Sean Elliott, ARIZ, 1988 (3 games)
- Luke Walton, ARIZ, 2002 (3 games)Sean Elliott, ARIZ, 1989 (3 games)
- Tyler Dorsey, ORE, 2017 (3 games) 66 Derrick Williams, ARIZ, 2011 (3 games) Desmon Farmer, USC, 2003 (3 games) Louis King, ORE, 2019 (4 games)

FIELD GOALS

- Deandre Ayton, ARIZ, 2018 (31-of-50, 3 games)
 Joseph Young, ORE, 2015 (27-of-57, 3 games)
 Reggie Miller, UCLA, 1987 (27-of-49, 3 games)
- 26 Luke Walton, ARIZ, 2002 (26-of-54, 3 games)
 Payton Pritchard, ORE, 2019 (26-of-53, 4 games)
- 25 Earl Martin, OSU, 1988 (25-of-40, 3 games)
 Leon Powe, CAL, 2006 (25-of-43, 3 games)
 Brook Lopez, STAN, 2008 (25-of-60, 3 games)
 Carlon Brown, COLO, 2012 (25-of-50, 4 games)

FIELD GOAL ATTEMPTS

- 60 Brook Lopez, STAN, 2008 (25-of-60, 3 games)
- 57 Joseph Young, ORE, 2015 (27-of-57, 3 games)
- 54 Luke Walton, ARIZ, 2002 (26-of-54, 3 games)
- 53 Payton Pritchard, ORE, 2019 (26-of-53, 4 games)
- 51 Anthony Taylor, ORE, 1987 (22-of-51, 3 games)
- 50 Carlon Brown, COLO, 2012 (25-of-50, 4 games) Deandre Ayton, ARIZ, 2018 (31-of-50, 3 games)

FIELD GOAL PERCENTAGE (min. 15 made)

- .833 Ivan Rabb, CAL, 2016 (15-of-18, 2 games)
- .800 Isaac Hamilton, UCLA, 2015 (16-of-20, 2 games)
- .791 Isaac Austin, ASU, 1990 (19-of-24, 3 games)
- .767 Channing Frye, ARIZ, 2005 (23-of-30, 3 games)
- .762 Todd Anderson, WSU, 1988 (16-of-21, 2 games)
- .750 Bryce Taylor, ORE, 2007 (18-of-24, 3 games)

THREE-POINT FIELD GOALS

- 14 Chamberlain Oguchi, ORE, 2006 (14-of-38, 3 games)
- 13 Tajuan Porter, ORE, 2007 (13-of-21, 3 games) Elijah Brown, ORE, 2018 (13-of-27, 3 games)
- Alex Austin, ASU, 1990 (11-of-22, 3 games) James Davis, ORE, 2003 (11-of-22, 3 games) Salim Stoudamire, ARIZ, 2005 (11-of-23, 3 games) Gabe Pruitt, USC, 2007 (11-of-22, 3 games) Jonah Mathews, USC, 2018 (11-of-20, 3 games) Alfonso Plummer, UTAH, 2020 (11-of-16, 1 game)

THREE-POINT FIELD GOAL ATTEMPTS

- 38 Chamberlain Oguchi, ORE, 2006 (14-of-38, 3 games)
- 29 Desmon Farmer, USC, 2003 (7-of-29, 3 games)
- 27 Elijah Brown, ORE, 2018 (13-of-27, 3 games)
- 24 Joseph Young, ORE, 2015 (9-of-24, 3 games) Jarod Lucas, OSU, 2021 (10-of-24, 3 games)
- 23 Salim Stoudamire, ARIZ, 2005 (11-of-23, 3 games) Bennedict Mathurin, ARIZ, 2022 (8-of-23, 3 games)
- 22 Alex Austin, ASU, 1990 (11-of-22, 3 games) James Davis, ORE, 2003 (11-of-22, 3 games) Luke Ridnour, ORE, 2003 (10-of-22, 3 games) Gabe Pruitt, USC, 2007 (11-of-22, 3 games)

THREE-POINT FIELD GOAL PERCENTAGE (min. 5 made)

- 1.000 Delon Wright, UTAH, 2015 (5-of-5, 2 games)
- .833 Marcus Williams, ARIZ, 2006 (5-of-6, 2 games) Stephen Thompson Jr., OSU, 2017 (5-of-6, 1 game)

- .800 Bryce Taylor, ORE, 2007 (8-of-10, 3 games)
- .778 Isaac Hamilton, UCLA, 2015 (7-of-9, 2 games)
- .750 Steve Kerr, ARIZ, 1988 (9-of-12, 3 games)

FREE THROWS

- 30 Leon Powe, CAL, 2006 (30-of-41, 3 games)
- 26 Sean Elliott, ARIZ, 1989 (26-of-27, 3 games)
- 25 Sean Elliott, ARIZ, 1988 (25-of-29, 3 games)
- 23 Reggie Miller, UCLA, 1987 (23-of-25, 3 games) Desmon Farmer, USC, 2003 (23-of-29, 3 games) Allonzo Trier, ARIZ, 2017 (23-of-28, 3 games)

FREE THROW ATTEMPTS

- 41 Leon Powe, CAL, 2006 (30-of-41, 3 games)
- 29 Sean Elliott, ARIZ, 1988 (25-of-29, 3 games) Desmon Farmer, USC, 2003 (23-of-29, 3 games)
- 28 Jesse Perry, ARIZ, 2012 (22-of-28, 3 games) Allonzo Trier, ARIZ, 2017 (23-of-28, 3 games)
- 27 Jared Cunningham, OSU, 2011 (18-of-27, 2 games)
 Sean Elliott, ARIZ, 1989 (26-of-27, 3 games)
 Adam Keefe, STAN, 1989 (18-of-27, 3 games)
 Jason Gardner, ARIZ, 2002 (22-of-27, 3 games)

FREE THROW PERCENTAGE (min. 15 made)

- 1.000 Jerome Randle, CAL, 2010 (16-of-16, 3 games)
- .963 Sean Elliott, ARIZ, 1989 (26-of-27, 3 games)
- .938 Allonzo Trier, ARIZ, 2018 (15-of-16, 3 games) Timmy Allen, UTAH, 2021 (15-of-16, 2 games)
- .920 Reggie Miller, UCLA, 1987 (23-of-25, 3 games) .889 David Bluthenthal, USC, 2002 (16-of-18, 3 games)
- Anthony Goods, STAN, 2009 (16-of-18, 2 games) Norman Powell, UCLA, 2014 (16-of-18, 3 games)

REBOUNDS

- 41 André Roberson, COLO, 2012 (4 games)
- 38 Deandre Ayton, ARIZ, 2018 (3 games)
- 37 Phil Zevenbergen, WASH, 1987 (3 games)
- 35 Ryan Anderson, CAL, 2007 (3 games)
- 34 Leon Powe, CAL, 2006 (3 games)
- 33 Brook Lopez, STAN, 2008 (3 games) Tyler Bey, COLO, 2019 (3 games)
- 32 Taj Gibson, USC, 2009 (3 games)
- 31 Jesse Perry, ARIZ, 2012 (3 games) Kyle Anderson, UCLA, 2014 (3 games) Jordan Bell, ORE, 2017 (3 games)

ASSISTS

- 30 Isaiah Thomas, WASH, 2011, (3 games)
- 24 Gary Payton, OSU, 1988 (3 games)
- 24 Brandon Granville, USC, 2002 (3 games)
- 24 Luke Ridnour, ORE, 2003 (3 games)
- 23 T.J. McConnell, ARIZ, 2015 (3 games)
- 22 Pooh Richardson, UCLA, 1987 (3 games) Jordan McLaughlin, USC, 2018 (3 games) Payton Pritchard, ORE, 2019 (4 games)
- 21 Matt Othick, ARIZ, 1990 (3 games)

STEALS

- 11 Malcolm Armstead, ORE, 2011 (3 games)
- 10 Jordan McLaughlin, USC, 2018 (3 games)
- 9 Gary Payton, OSU, 1988 (3 games) Carlon Brown, COLO, 2012 (4 games)
- 8 Jared Cunningham, OSU, 2011 (2 games) Elgin Cook, ORE, 2016 (3 games) Hameir Wright, WASH, 2019 (3 games) Payton Pritchard, ORE, 2019 (4 games)
- 7 14 times. Last, Eugene Omoruyi, ORE, 2021 (2 games)

BLOCKED SHOTS

- 10 Kenny Wooten, ORE, 2019 (4 games) Evan Mobley, USC, 2021 (2 games)
- 9 Sean Rooks, ARIZ, 1990 (3 games) Robin Lopez, STAN, 2008 (3 games) Kingsley Okoroh, CAL, 2017 (3 games)
- 8 Ed Stokes, ARIZ, 1990 (3 games) Chris Boucher, ORE, 2016 (3 games) Jordan Bell, ORE, 2017 (3 games)



PAC-12 TOURNAMENT CHAMPIONS

FAC-12 TOORNAMI		101	10				
1987	UCLA		2013			(REGON
1988	ARIZONA		2014				UCLA
1989	ARIZONA		2015			٨	RIZONA
1990	ARIZONA		2016				REGON
2002	ARIZONA		2017			AR	ZONA%
2003	OREGON		2018			AR	ZONA%
2004	STANFORD		2019			(REGON
	VASHINGTON		2020				nampion
							N STATE
2006	UCLA		2021				
2007	OREGON		2022			A	RIZONA
2008	UCLA						
2009	USC		% - A	rizona	vacat	ed 2017	. 2018
2010 V	VASHINGTON					ICAA pe	
	VASHINGTON		c		0.00.	10/ 0/ po	indity
2012							
2012	COLORADO						
COACHING RECORDS (activ	e coaches are bo	(bld					
COACH, TEAM		1st	2nd	w	L	PCT	
Tommy Lloyd, ARIZ	1	1	0	3	ō	1.000	
Walt Hazzard, UCLA	2	1	0	3	1	.750	
Lute Olson, ARIZ	10	4	1	16	6	.727	
Dana Altman, ORE	10	3	2	21	8	.724	
	11	3*	3	18*	7	.720*	
Sean Miller, ARIZ*	4		1		3		
Tim Floyd, USC		1		6		.667	
Bill Frieder, ASU	1	0	0	2	1	.667	
Tad Boyle, COLO	11	1	1	16	10	.615	
Steve Alford, UCLA	5	1	0	6	4	.600	
Jim Harrick, UCLA	2	0	1	3	2	.600	
Ben Howland, UCLA	10	2	1	11	8	.579	
Lorenzo Romar, WASH	14	3	1	15	11	.577	
Henry Bibby, USC	3	0	2	4	3	.571	
Cuonzo Martin, CAL	3	0	0	4	3	.571	
Mick Cronin, UCLA	2	0	0	2	2	.500	
Andy Enfield, USC	9	0	1	8	8	.500	
Mark Fox, CAL	3	0	0	2	2	.500	
Kyle Smith, WSU	3	0	0	2	2	.500	
Wayne Tinkle, OSU	8	1	0	6	6	.500	
Ernie Kent, ORE/WSU	13	2	0	11	11	.500	
Ben Braun, CAL	7	0	1	7	7	.500	
Tony Bennett, WSU	3	0	0	3	3	.500	
Ralph Miller, OSU	3	0	1	3	3	.500	
Andy Russo, WASH	3	0	1	3	3	.500	
Murry Bartow, UCLA	1	0	0	1	1	.500	
Mike Montgomery, STAN/CAL	. 13	1	2	10	12	.455	
Johnny Dawkins, STAN	8	0	0	6	8	.429	
Larry Krystkowiak, UTAH	10	0	1	7	10	.412	
Trent Johnson, STAN	4	Ō	1	3	4	.429	
Kevin O'Neill, ARIZ/USC	3	Õ	Ō	2	3	.400	
Kelvin Sampson, WSU	4	0	0	2	3	.400	
Mike Hopkins, WASH	5	ŏ	ĩ	3	5	.375	
Bobby Hurley, ASU	7	0	ō	3	6	.333	
Craig Robinson, OSU	6	0	0	3	6	.333	
Lou Campanelli, CAL	4	Õ	Õ	2	4	.333	
Jay John, OSU	4	0	Ő	2	4	.333	
Don Monson, ORE	4	0	0	2	4	.333	
George Raveling, USC	4	0	0	2	4	.333	
Steve Lavin, UCLA	2	0	0	1	2	.333	
Steve Patterson, ASU	2	0	0	1	2	.333	
			ŏ	2			
Jerod Haase, STAN	6	0			6	.250	
Herb Sendek, ASU	9	0	1	3	9	.250	
Craig Smith, UTAH	1	0	0	0	1	.000	
Jim Anderson, OSU	1	0	0	0	1	.000	
Bob Bender, WASH	1	0	0	0	1	.000	
Bob Cantu, USC	1	0	0	0	1	.000	
Wyking Jones, CAL	2	0	0	0	2	.000	
Kevin Mouton, OSU	1	0	0	0	1	.000	
Lynn Nance, WASH	1	0	0	0	1	.000	
Russ Pennell, ARIZ	1	0	0	0	1	.000	
Bob Schermerhorn, ASU	1	0	0	0	1	.000	
Len Stevens, WSU	1	0	0	0	1	.000	
Dick Bennett, WSU	3	0	0	0	3	.000	
Rob Evans, ASU	4	0	0	0	4	.000	
Ken Bone, WSU	5	0 0	0 0	0 0	4 5	.000	

* - Miller's six wins and tournament titles in 2017 & 2018 vacated due to NCAA penalty (Miller's revised tournament record - 12-7, .632)



UCLA's Walt Hazzard receives the inaugural Pac-10 Tournament trophy from Pac-10 Commissioner Tom Hansen

COMPOSITE STANDINGS (ALL-TIME)

TEAM	w	L	РСТ	Titles
Arizona	38	15	.717	8%
Oregon	34	18	.654	5
Colorado	16	10	.615	1
UCLA	27	20	.574	4
USC	21	21	.500	1
Washington	21	21	.500	3
California	18	24	.429	
Stanford	18	24	.429	1
Oregon State	14	21	.400	1
Utah	7	11	.389	
Arizona State	9	23	.281	
Washington State	7	22	.241	

% - Arizona vacated 2017, 2018 titles due to NCAA penalty (Arizona's revised all-time tournament record - 32-15, .681)

COMPOSITE STANDINGS (SINCE 2002)

TEAM	w	L	PCT	Titles
Oregon	32	14	.696	5
Arizona	29	14	.674	5%
Colorado	16	10	.615	1
UCLA	21	17	.553	3
USC	19	17	.528	1
Washington	18	17	.514	3
California	16	20	.444	
Stanford	14	20	.412	1
Oregon State	11	17	.393	1
Utah	7	11	.389	
Arizona State	6	19	.240	
Washington State	5	18	.217	

% - Arizona vacated 2017, 2018 titles due to NCAA penalty (Arizona's revised record since 2002 - 23-14, .622)

TEAN	/I vs. TEA	M RESUI	LTS										
	vs. ARIZ	vs. ASU	vs. CAL	vs. COLO	vs. ORE	vs. OSU	vs. STAN	vs. UCLA	vs. USC	vs. UTAH	vs. WASH	vs. WSU	Total
ARIZ	-	1-1	4-0	6-1	2-3	6-0	5-1	6-5	5-1	1-0	1-3	1-0	38-15%
ASU	1-1		0-0	0-1	0-5	1-2	2-4	1-3	0-4	0-0	2-3	2-0	9-23
CAL	0-4	0-0	-	0-4	2-3	5-1	3-2	3-3	2-3	1-2	1-1	1-1	18-24
COLO	1-6	1-0	4-0	-	2-1	3-1	0-0	0-0	2-0	1-0	0-1	2-1	16-10
ORE	3-2	5-0	3-2	1-2		2-1	0-2	3-2	3-2	5-0	5-2	4-3	34-18
OSU	0-6	2-1	1-5	1-3	1-2	-	1-1	2-1	0-1	1-0	3-1	2-0	14-21
STAN	1-5	4-2	2-3	0-0	2-0	1-1	-	1-4	1-3	0-1	2-5	4-0	18-24
UCLA	5-6	3-1	3-3	0-0	2-3	1-2	4-1	-	5-2	0-0	2-1	2-1	27-20
USC	1-5	4-0	3-2	0-2	2-3	1-0	3-1	2-5	-	1-2	2-1	2-0	21-21
UTAH	0-1	0-0	2-1	0-1	0-5	0-1	1-0	0-0	2-1	-	2-1	0-0	7-11
WASH	3-1	3-2	1-1	1-0	2-5	1-3	5-2	1-2	1-2	1-2	-	2-1	21-21
WSU	0-1	0-2	1-1	1-2	3-4	0-2	0-4	1-2	0-2	0-0	1-2	-	7-22
YEAR-BY-YEAR RECORDS (seed)													
/	ARIZ	ASU	CAL	COLO	ORE	osu	STAN	UCLA	USC	UTAH	WASH	WSU	
1987	0-1 (2)	1-1 (8)	1-1 (4)	N/A	2-1 (7)	0-1 (5)	0-1 (6)	3-0 (1)	0-1 (10)	N/A	2-1 (3)	0-1 (9)	
1988	3-0(1)	0-1 (7)	1-1 (9)	N/A	0-1 (5)	2-1 (2)	1-1 (4)	0-1 (3)	0-1 (8)	N/A	1-1 (10)	1-1 (6)	
1989	3-0(1)	0-1 (7)	0-1 (5)	N/A	0-1 (9)	1-1 (4)	2-1 (2)	1-1 (3)	1-1 (10)	N/A	0-1 (6)	1-1 (8)	
1990	3-0 (2)	2-1 (8)	0-1 (3)	N/A	0-1 (5)	0-1 (1)	1-1 (6)	2-1 (4)	1-1 (7)	N/A	0-1 (9)	0-1 (10)	
2002	3-0 (2)	0-1 (7)	1-1 (3)	N/A	1-1 (1)	-	0-1 (5)	0-1 (6)	2-1 (4)	N/A	0-1 (8)	-	
2003	0-1 (1)	0-1 (4)	1-1 (3)	N/A	3-0 (5)	1-1 (6)	0-1 (2)	1-1 (8)	2-1 (7)	N/A	-	-	
2004	1-1 (3)	-	0-1 (4)	N/A	1-1 (5)	-	3-0 (1)	0-1 (7)	0-1 (6)	N/A	2-1 (2)	0-1 (8)	
2005	2-1 (1)	0-1 (7)	0-1 (8)	N/A	-	1-1 (5)	1-1 (3)	0-1 (4)	-	N/A	3-0 (2)	0-1 (6)	
2006	1-1 (4)	0-1 (8)	2-1 (3)	N/A	2-1 (7)	1-1 (9)	0-1 (5)	3-0 (1)	0-1 (6)	N/A	0-1 (2)	0-1 (10)	
2007	0-1 (5)	0-1 (10)	2-1 (8)	N/A	3-0 (4)	0-1 (9)	0-1 (6)	0-1 (1)	2-1 (3)	N/A	1-1 (7)	1-1 (2)	
2008 2009	1-1 (7) 0-1 (5)	0-1 (5) 2-1 (4)	1-1 (9) 0-1 (3)	N/A N/A	0-1 (6) 0-1 (10)	0-1 (10) 0-1 (8)	2-1 (2) 1-1 (9)	3-0 (1) 1-1 (2)	1-1 (4) 3-0 (6)	N/A N/A	0-1 (8) 1-1 (1)	1-1 (3) 1-1 (7)	
2009	0-1 (5) 0-1 (4)	2-1 (4) 0-1 (2)	2-1 (1)	N/A N/A	1-1 (8)	0-1 (8) 0-1 (6)	1-1 (9) 1-1 (7)	1-1 (2) 1-1 (5)	3-0 (6)	N/A N/A	3-0 (3)	0-1 (9)	
2010	2-1 (1)	0-1 (10)	0-1 (5)	N/A	2-1 (7)	1-1 (9)	0-1 (8)	0-1 (2)	1-1 (4)	N/A	3-0 (3)	0-1 (6)	
2011	2-1 (1)	0-1 (10)	1-1 (2)	4-0 (6)	0-1 (3)	2-1 (9)	1-1 (7)	1-1 (5)	0-1 (12)	0-1 (11)	0-1 (1)	0-1 (8)	
2013	1-1 (4)	1-1 (9)	0-1 (2)	1-1 (5)	3-0 (3)	0-1 (12)	0-1 (8)	2-1 (1)	0-1 (7)	2-1 (10)	1-1 (6)	0-1 (11)	
2014	2-1 (1)	0-1 (3)	0-1 (4)	2-1 (5)	1-1 (7)	0-1 (10)	2-1 (6)	3-0 (2)	0-1 (12)	1-1 (8)	0-1 (9)	0-1 (11)	
2015	3-0(1)	0-1 (5)	1-1 (8)	1-1 (10)	2-1 (2)	0-1 (7)	1-1 (6)	1-1 (4)	1-1 (12)	1-1 (3)	0-1 (11)	0-1 (9)	
2016	1-1 (4)	0-1 (11)	1-1 (3)	1-1 (5)	3-0(1)	1-1 (6)	0-1 (9)	0-1 (10)	1-1 (7)	2-1 (2)	1-1 (8)	0-1 (12)	
2017	3-0 (2)%	1-1 (8)	2-1 (5)	1-1 (7)	2-1 (1)	0-1 (12)	0-1 (9)	1-1 (3)	1-1 (6)	0-1 (4)	0-1 (11)	0-1 (10)	
2018	3-0 (1)%	0-1 (9)	0-1 (12)	1-1 (8)	2-1 (6)	1-1 (10)	1-1 (5)	1-1 (4)	2-1 (2)	0-1 (3)	0-1 (7)	0-1 (11)	
2019	0-1 (9)	1-1 (2)	0-1 (12)	2-1 (5)	4-0 (6)	0-1 (4)	0-1 (10)	1-1 (7)	1-1 (8)	0-1 (3)	2-1 (1)	0-1 (11)	
2020*	1-0 (5)	0-0 (3)	1-0 (10)	0-1 (6)	0-0(1)	1-0 (8)	0-1 (7)	0-0 (2)	0-0 (4)	0-1 (9)	0-1 (12)	1-0 (11)	
2021	-	1-1 (8)	1-1 (11)	2-1 (3)	1-1 (1)	3-0 (5)	0-1 (6)	0-1 (4)	1-1 (2)	1-1 (7)	0-1 (10)	0-1 (9)	
2022	3-0 (1)	0-1 (8)	0-1 (10)	1-1 (4)	1-1 (5)	0-1 (12)	1-1 (9)	2-1 (2)	1-1 (3)	0-1 (11)	1-1 (6)	1-1 (7)	

% - Arizona vacated all tournament wins and 2017, 2018 titles due to NCAA penalty (Arizona's revised all-time tournament record - 32-15)

ATTENDA	NCE						
YEAR	SESSION 1	SESSION 2	SESSION 3	SESSION 4	SESSION 5	CHAMPIONSHIP	TOTAL
1987	4,851	8,918	5,424	9,352	-	9,117	37,663
1988	12,635	13,436	13,061	13,549	-	13,796	66,477
1989	4,830	7,195	9,001	10,565	-	10,403	41,994
1990	4,567	4,380	8,079	10,989	-	8,037	36,052
2002	12,096	17,839	18,887	-	-	18,997	67,819
2003	14,441	15,048	16,689	-	-	17,485	63,663
2004	13,270	14,689	15,754	-	-	16,413	60,126
2005	14,014	14,393	15,068	-	-	18,672	62,147
2006	7,936	15,144	15,321	17,856	-	18,544	74,801
2007	15,119	16,318	16,585	18,196	-	18,259	84,477
2008	11,642	17,194	16,442	18,997	-	17,534	81,809
2009	10,964	14,732	16,271	18,497	-	16,988	77,452
2010	6,090	12,125	12,255	15,971	-	15,851	62,292
2011	7,814	10,782	12,191	13,190	-	12,074	56,051
2012	5,973	6,747	8,780	9,317	11,615	11,197	53,629
2013	7,451	8,566	12,915	10,566	13,151	11,101	63,750
2014	8,734	9,047	12,916	12,916	12,916	12,916	69,445
2015	9,024	9,875	12,916	12,916	12,916	12,916	70,563
2016	12,916	12,916	12,916	12,916	12,916	12,916	77,496
2017	7,846	9,978	12,782	18,153	19,224	18,927	86,910
2018	8,619	10,458	15,182	13,194	16,596	16,501	80,550
2019	9,748	8,876	10,556	13,012	13,955	12,877	69,024
2020*	8,048	7,452	-	-	-	-	15,500
2021^	-	-	-	-	-	-	-
2022	7,565	8,579	11,081	10,417	14,158	14,401	66,201

* - Tournament cancelled due to COVID-19 pandemic I ^ - Attendance prohibited due to COVID-19 pandemic



SEED vs. SEED RESULTS

	vs.	vs.	vs.										
	#1	#2	#3	#4	#5	#6	#7	#8	#9	#10	#11	#12	Total
#1	-	8-3	2-3	11-2	6-1	0-1	0-0	13-3	7-1	0-0	0-0	0-0	47-14
#2	3-8	-	9-2	2-0	0-0	4-3	14-5	0-0	0-0	4-1	0-0	0-0	36-19
#3	3-2	2-9	-	0-1	0-1	16-7	4-1	0-0	0-0	1-0	1-0	0-0	27-21
#4	2-11	0-2	1-0	-	15-8	0-2	0-0	2-0	1-0	0-0	0-0	1-0	22-23
#5	1-6	0-0	1-0	8-15	-	0-0	1-0	1-0	0-0	0-0	0-0	9-1	21-22
#6	1-0	3-4	7-16	2-0	0-0	-	0-0	0-0	0-0	0-0	9-2	0-0	22-22
#7	0-0	5-14	1-4	0-0	0-1	0-0	-	0-0	0-0	14-6	0-0	0-0	20-25
#8	3-13	0-0	0-0	0-1	0-1	0-0	0-1	-	13-8	0-0	0-0	0-0	16-24
#9	1-7	0-0	0-0	0-1	0-0	0-0	0-0	8-13	-	0-0	0-0	0-0	9-21
#10	0-0	1-4	0-1	0-0	0-0	0-0	6-14	0-0	0-0	-	0-0	0-0	7-19
#11	0-0	0-0	0-1	0-0	0-0	2-9	0-0	0-0	0-0	0-0	-	0-0	2-10
#12	0-0	0-0	0-0	0-1	1-9	0-0	0-0	0-0	0-0	0-0	0-0	-	1-10

RECORI	D BY SEED												
YEAR		#2	#3	#4	#5	#6	#7	#8	#9	#10	#11	#12	
1987	3-0	0-1	2-1	1-1	0-1	0-1	2-1	1-1	0-1	0-1	N/A	N/A	
Upsets:	(7) Oregon 72, (2	2) Arizona	63										
1988	3-0	2-1	0-1	1-1	0-1	1-1	0-1	0-1	1-1	1-1	N/A	N/A	
	(9) California 75,	,		0 , .			0	,					
1989	3-0	2-1	1-1	1-1	0-1	0-1	0-1	1-1	0-1	1-1	N/A	N/A	
Upsets: 1990	(10) USC 94, (7) 0-1) Arizona Si 3-0	0-1	2-1	0-1	1-1	1-1	2-1	0-1	0-1	N/A	N/A	
	(8) Arizona State						1-1	2-1	0-1	0-1	IN/A	IN/A	
2002	1-1	3-0	1-1	2-1	0-1	0-1	0-1	0-1	_	-	N/A	N/A	
	(4) USC 89, (1)			21	01	01	01	01				10/1	
2003	0-1	0-1	1-1	0-1	3-0	0-1	2-1	1-1	-	-	N/A	N/A	
Upsets:	(8) UCLA 96, (1)) Arizona 8	9 OT; (7) USC	79, (2) Star	ford 74; (5) C	regon 83, (4)	Arizona State	82; (7) USC 7	9, (3) Califorr	iia 62			
2004	3-0	2-1	1-1	0-1	1-1	0-1	0-1	0-1	-	-	N/A	N/A	
	(5) Oregon 87, (4												
2005	2-1	3-0	1-1	0-1	1-1	0-1	0-1	0-1	-	-	N/A	N/A	
Upsets: 2006	(5) Oregon State 3-0	0-1 0-1		asnington 81 1-1	., (1) Arizona . 0-1	0-1	2-1	0-1	1-1	0-1	N1/A	N/A	
	(9) Oregon State		2-1 izona State 68				2-1	0-1	1-1	0-1	N/A	IN/A	
2007	0-1	1-1	2-1	3-0	0-1	0-1	1-1	2-1	0-1	0-1	N/A	N/A	
	(8) California 76,								01	01		10/1	
2008	3-0	2-1	1-1	1-1	0-1	0-1	1-1	0-1	1-1	0-1	N/A	N/A	
Upsets:	(9) California 84,	, (8) Washi	ngton 81										
2009	1-1	1-1	0-1	2-1	0-1	3-0	1-1	0-1	1-1	0-1	N/A	N/A	
										2) UCLA 55, (Arizona State 6 	'3
2010	2-1	0-1	3-0	0-1	1-1	0-1	1-1	1-1	0-1	-	N/A	N/A	
2011	(5) UCLA 75, (4) 2-1	0-1	9; (7) Stanioro 3-0	1 70, (2) Ariz 1-1	01; 0-1	(3) wasningto	2-1 n 79, (1) Can	0-1	1-1	0-1	N/A	N/A	
	(9) Oregon State								1-1	0-1	11/7	11/7	
2012	0-1	1-1	0-1	2-1	1-1	4-0	1-1	0-1	2-1	0-1	0-1	0-1	
Upsets:	(9) Oregon State	e 69, (8) W	ashington Sta	te 64; (9) Or	egon State 86	, (1) Washingt	on 84; (6) Co	lorado 63, (3) (Oregon 62; (6) Colorado 70), (2) California	a 59; (6) Colorado	С
53, (4) A	Arizona 51												
2013	2-1	0-1	3-0	1-1	1-1	1-1	0-1	0-1	1-1	2-1	0-1	0-1	
	(9) Oregon State	1		.,	,	,	,	1	0 ,		0.1	0.1	
2014	2-1 (E) Colorado EO	3-0	0-1	0-1	2-1	2-1	1-1	1-1	0-1	0-1	0-1	0-1	
2015	(5) Colorado 59 3-0	, (4) Callion 2-1	1-1 1-1	1-1 anioru	0-1	1-1 (2) UCL	A 75, (1) ANZ 0-1	0na / 1 1-1	0-1	1-1	0-1	1-1	
	(12) USC 67, (5						0-1	1-1	0-1	1-1	0-1	1-1	
2016	3-0	2-1	1-1	1-1	1-1	1-1	1-1	1-1	0-1	0-1	0-1	0-1	
Upsets:	NONE												
2017	2-1	3-0	1-1	0-1	2-1	1-1	1-1	1-1	0-1	0-1	0-1	0-1	
	(5) California 78	1	1		0								
2018	3-0	2-1	0-1	1-1	1-1	2-1	0-1	1-1	0-1	1-1	0-1	0-1	
Upsets: 2019	(10) Oregon Sta		-				1 1	1 1	0-1	0-1	0-1	0-1	
	2-1 (5) Colorado 73	1-1 (4) Orego	0-1 n State 58: (6	0-1	2-1 (3) Utah 54:	4-0 (6) Oregon 79	1-1 (2) Arizona	1-1 State 75 (OT):				0-1	
2020	0-0	0-0	0-0	0-0	1-0	0-1	0-1	1-0	0-1	1-0	1-0	0-1	
	(10) California 6						~ <u>-</u>		~ <u>-</u>	10		÷ 1	
2021	1-1	1-1	2-1	0-1	3-0	0-1	1-1	1-1	0-1	0-1	1-1	-	
	(11) California 7	76, (6) Stan	ford 58; (5) C	regon State	83, (4) UCLA	79 (OT); (5) C	regon State 7	5, (1) Oregon (64; (3) Colora	do 72, (2) US	SC 70; (5) Ore	gon State 70, (3)	
Colorado		0.1						0.1		0.1	0.1	0.1	
2022	3-0	2-1	1-1 2 State 70	1-1	1-1	1-1	1-1	0-1	1-1	0-1	0-1	0-1	
Opsets: Totals	(9) Stanford 71, 47-14 3	, (8) Arizon 86-19	a State 70 27-21	22-23	21-22	22-22	20-25	16-24	9-21	7-19	2-10	1-10	

1987 Reggie Miller, UCLA Pooh Richardson, UCLA Anthony Taylor, Oregon Chris Welp, Washington Phil Zevenbergen, Washington

1988

Sean Elliott, Arizona Anthony Cook, Arizona Steve Kerr, Arizona Todd Lichti, Stanford Gary Payton, Oregon State

1989

Jud Buechler, Arizona Sean Elliott, Arizona Anthony Cook, Arizona Todd Lichti, Stanford Gary Payton, Oregon State

1990

Jud Buechler, Arizona Matt Muehlebach, Arizona Adam Keefe, Stanford Alex Austin, Arizona State Trevor Wilson, UCLA

2002

Sam Clancy, USC Brandon Granville, USC Jason Gardner, Arizona Salim Stoudamire, Arizona Luke Walton, Arizona

2003

James Davis, Oregon Desmon Farmer, USC Luke Jackson, Oregon Rory O'Neil, USC Luke Ridnour, Oregon Ray Young, UCLA

2004

Hassan Adams, Arizona Josh Childress, Stanford Luke Jackson, Oregon Andre Joseph, Oregon Matt Lottich, Stanford Nate Robinson, Washington

2005

Channing Frye, Arizona Matt Haryasz, Stanford Chris Hernandez, Stanford Nate Robinson, Washington Tre Simmons, Washington Salim Stoudamire, Arizona

2006

Arron Afflalo, UCLA Jordan Farmar, UCLA Chamberlain Oguchi, Oregon Leon Powe, California Brandon Roy, Washington Ayinde Ubaka, California

2007

Ryan Anderson, California Taj Gibson, USC Gabe Pruitt, USC Aaron Brooks, Oregon Bryce Taylor, Oregon Tajuan Porter, Oregon

2008 Darren Collison, UCLA Brook Lopez, Stanford Kevin Love, UCLA O.J. Mayo, USC Kyle Weaver, Washington State Russell Westbrook, UCLA

2009

DeMar DeRozan, USC Tai Gibson, USC Derek Glasser, Arizona State Daniel Hackett, USC James Harden, Arizona State Jeff Pendergraph, Arizona State

2010

Jamal Boykin, California Quincy Pondexter, Washington Jerome Randle, California Theo Robertson, California Michael Roll, UCLA Isaiah Thomas, Washington

2011

Jared Cunningham, Oregon State Terrence Ross, Washington E.J. Singler, Oregon Isaiah Thomas, Washington Klay Thompson, Washington State Derrick Williams, Arizona

2012

Carlon Brown, Colorado Jared Cunningham, Oregon State Kyle Fogg, Arizona Solomon Hill, Arizona Jesse Perry, Arizona Andre Roberson, Colorado

2013

Jordan Adams, Fr., UCLA Jahii Carson, Fr., Arizona State Damyean Dotson, Fr., Oregon Larry Drew II, Sr., UCLA Arsalan Kazemi, Sr., Oregon Johnathan Loyd, Jr., Oregon

2014

Kyle Anderson, So., UCLA Askia Booker, Jr., Colorado Aaron Gordon, Fr., Arizona Nick Johnson, Jr., Arizona Chasson Randle, Jr., Stanford Joseph Young, Jr., Oregon

2015

Brandon Ashley, Jr., Arizona Rondae Hollis-Jefferson, So., Arizona Stanley Johnson, Fr., Arizona T.J. McConnell, Sr., Arizona Delon Wright, Sr., Utah Joseph Young, Sr., Oregon

2016

Ivan Rabb, Fr., California Jakob Poeltl, So., Utah Chris Boucher, Jr., Oregon Dillon Brooks, So., Oregon Tyler Dorsey, Fr., Oregon Elgin Cook, Sr., Oregon

2017

PAC-12 ALL-TOURNAMENT TEAMS

Torian Graham, Sr., Arizona State Derrick White, Sr.,, Colorado Dillon Brooks, Jr., Oregon Tyler Dorsey, So., Oregon Lauri Markkanen, Fr., Arizona Allonzo Trier, So., Arizona

2018

Deandre Ayton, Fr., Arizona Aaron Holiday, Jr., UCLA Jonah Mathews, So., USC Jordan McLaughlin, Sr., USC Dusan Ristic, Sr., Arizona Thomas Welsh, Sr., UCLA

2019

Zylan Cheatham, R-Sr., Arizona State McKinley Wright IV, So., Colorado Jaylen Nowell, So., Washington Matisse Thybulle, Sr., Washington Louis King, Fr., Oregon Payton Pritchard, Jr., Oregon

2020

None - Cancelled due to COVID-19 pandemic

2021

Warith Alatishe, Jr., Oregon State Evan Battey, Sr., Colorado Jarod Lucas, So., Oregon State Evan Mobley, Fr., USC Ethan Thompson, Sr., Oregon State McKinley Wright IV, Sr., Colorado

2022

Spencer Jones, Jr., Stanford Boogie Ellis, Jr., USC Jules Bernard, Sr., UCLA Jaime Jaquez Jr., Jr., UCLA Christian Koloko, Jr., Arizona Bennedict Mathurin, So., Arizona

MOST OUTSTANDING PLAYER

1987	Reggie Miller, UCLA (Sr.)
1988	Sean Elliott, ARIZ* (Jr.)
1989	Sean Elliott, ARIZ* (Sr.)
1990	Jud Buechler, ARIZ (Sr.)/
	Matt Muehlebach, ARIZ (Sr.)
2002	Luke Walton, ARIZ (Jr.)
2003	Luke Ridnour, ORE* (Jr.)
2004	Josh Childress, STAN* (Jr.)
2005	Salim Stoudamire, ARIZ (Sr.)
2006	Leon Powe, CAL (So.)
2007	Tajuan Porter, ORE (Fr.)
2008	Darren Collison, UCLA (Jr.)
2009	DeMar DeRozan, USC (Fr.)
2010	Isaiah Thomas, WASH (So.)
2011	Isaiah Thomas, WASH (Jr.)
2012	Carlon Brown, COLO (Sr.)
2013	Johnathan Loyd, ORE (Jr.)
2014	Kyle Anderson, UCLA (So.)
2015	Brandon Ashley, ARIZ (Jr.)
2016	Elgin Cook, ORE (Sr.)
2017	Allonzo Trier, ARIZ (So.)
2018	Deandre Ayton, ARIZ* (Fr.)
2019	Payton Pritchard, ORE (Jr.)
2020	None
2021	Warith Alatishe, OSU (Jr.)
2022	Depresdict Methurin ADI7* (Co

2022 Bennedict Mathurin, ARIZ* (So.)

* - Also named Pac-12 Player of the Year the same season.



PAC-12 HALL OF HONOR

The Pac-12 Conference established the Pac-12 Hall of Honor in 2002. From 2002-17, the Pac-12 celebrated its men's basketball legends by inducting an annual class of standout coaches and student-athletes into the Pac-12 Hall of Honor. Starting in 2018, the Hall of Honor pivoted to feature legendary figures from an array of sports to be inclusive of the broad-based athletics success celebrated in the Conference of Champions.

2002 (Inaugural class)

Sean Elliott, Arizona Byron Scott, Arizona State Pete Newell, California John Dick, Oregon Gary Payton, Oregon State Hank Luisetti, Stanford John Wooden, UCLA Bill Sharman, USC Bob Houbregs, Washington Craig Ehlo, Washington State

2003

Steve Kerr, Arizona Ned Wulk, Arizona State Kevin Johnson, California Howard Hobson, Oregon Amory "Slats" Gill, Oregon State Todd Lichti, Stanford Kareem Abdul-Jabbar, UCLA Fred "Tex" Winter, USC Marv Harshman, Washington Jack Friel, Washington State

2004

Khalid Reeves, Arizona Lafayette "Fat" Lever, Arizona State Jason Kidd, California Ron Lee, Oregon Mel Counts, Oregon State Howard "Howie" Dallmar, Stanford Walt Hazzard, UCLA Bob Boyd, USC James Edwards, Washington George Raveling, Washington State

2005

Pete Williams, Arizona Joe Caldwell, Arizona State Darrall Imhoff, California Blair Rasmussen, Oregon Ed Lewis, Oregon State Rich Kelley, Stanford Gail Goodrich, UCLA John Rudometkin, USC Jack Nichols, Washington Gene Conley, Washington State

2006

Damon Stoudamire, Arizona Lionel Hollins, Arizona State Andy Wolfe, California Jim Loscutoff, Oregon Ralph Miller, Oregon State Adam Keefe, Stanford Don Barksdale, UCLA Dennis "Mo" Layton, USC Steve Hawes, Washington James Donaldson, Washington State

2007

Chris Mills, Arizona Eddie House, Arizona State Russ Critchfield, California Dick Harter, Oregon Steve Johnson, Oregon State George Yardley, Stanford Jamaal (Keith) Wilkes, UCLA Ron Reilly, USC Christian Welp, Washington Vince Hanson, Washington State

2008

Miles Simon, Arizona Alton Lister, Arizona State Charles Johnson, California Terrell Brandon, Oregon Ephraim J. Rocha, Oregon State Tom Dose, Stanford Marques Johnson, UCLA Paul Westphal, USC Louie Nelson, Washington Mark Hendrickson, Washington State

2009

Lute Olson, Arizona Royce Youree, Arizona State Nibs Price, California Greg Ballard, Oregon Paul Valenti, Oregon State Jim Pollard, Stanford Michael Warren, UCLA Gus Williams, USC Detlef Schrempf, Washington Isaac Fontaine, Washington State

2010

Mike Bibby, Arizona Jeremy Veal, Arizona State Earl Robinson, California Kenya Wilkins, Oregon Dave Gambee, Oregon State John Arrillaga, Stanford Reggie Miller, UCLA John Block, USC Eldridge Recasner, Washington Paul Lindemann, Washington State

2011

Michael Dickerson, Arizona Isaac Austin, Arizona State Bob McKeen, California Charlie Warren, Oregon Charlie White, Oregon State Brevin Knight, Stanford Don MacLean, UCLA Harold Miner, USC Todd MacCulloch, Washington Ray Sundquist, Washington State

2012

Richard Jefferson, Arizona Kurt Nimphius, Arizona State Lamond Murray, California Burdette Haldorson, Colorado Jim Barnett, Oregon A.C. Green, Oregon State George Selleck, Stanford Ed O'Bannon, UCLA Sam Barry, USC Arnie Ferrin, Utah George Irvine, Washington Steve Puidokas, Washington State

2013

Jason Gardner, Arizona Dennis Hamilton, Arizona State Shareef Abdur-Rahim, California Cliff Meely, Colorado Chuck Rask, Oregon Charlie Sitton, Oregon State Ron Tomsic, Stanford Lucius Allen, UCLA Forrest Twogood, USC Keith Van Horn, Utah Nate Robinson, Washington James McKean, Washington State

2014

Luke Walton, Arizona Verl Heap, Arizona State David Butler, California Ken Charlton, Colorado Frederick Jones, Oregon Lee Harman, Oregon State Mark Madsen, Stanford Tyus Edney, UCLA Wayne Carlander, USC Billy McGill, Utah Brandon Roy, Washington Ed Gayda, Washington State

2015

Fred Snowden, Arizona Ron Riley, Arizona State Sean Lampley, California Jim Davis, Colorado Anthony Taylior, Oregon Jim Jarvis, Oregon State Casey Jacobsen, Stanford Dave Meyers, UCLA Alex Hannum, USC Danny Vranes, Utah Jon Brockman, Washington Bennie Seltzer, Washington State

2016

Salim Stoudamire, Arizona Art Becker, Arizona State Brian Hendrick, California Scott Wedman, Colorado Luke Ridnour, Oregon Jim Anderson, Oregon State Kim Belton, Stanford Keith Erickson, UCLA Sam Clancy, USC Vern Gardner, Utah Isaiah Thomas, Washington Keith Morrison, Washington State

2017

Bob Elliott, Arizona Tarence Wheeler, Arizona State Jerome Randle, California Chauncey Billups, Colorado Stu Jackson, Oregon Ray Blume, Oregon State Mike Montgomery, Stanford David Greenwood, UCLA Ralph Vaughn, USC Andre Miller, Utah Quincy Pondexter, Washington Carlos Daniel, Washington State

2018

Michael Wright, Arizona Linda Vollstedt, Arizona State Matt Biondi, California Bill Toomey, Colorado Andrew Wheating, Oregon Carol Menken-Schaudt, Oregon State Kerri Walsh Jennings, Stanford Rafer Johnson, UCLA Cheryl Miller, USC Missy Marlowe, Utah Sonny Sixkiller, Washington Laura Lavine, Washington State

2019

Meg Ritchie-Stone, Arizona Frank Kush, Arizona State Natalie Coughlin, California Lisa Van Goor, Colorado Bev Smith, Oregon Dick Fosbury, Oregon State Dick Gould, Stanford Ann Meyers Drysdale, UCLA Ronnie Lott, USC Steve Smith Jr., Utah Patricia 'Trish' Bostrom, Washington John Olerud, Washington State

2020

Sean Rooks, Arizona Melissa Belote Ripley, Arizona State Don Bowden, California Bill Marolt, Colorado Dan Fouts, Oregon Joni Huntley, Oregon State Jennifer Azzi, Stanford Jonathan Ogden, UCLA Barbara Hedges, USC Kathy Kreiner-Phillips, Utah Lincoln Kennedy, Washington Jeanne Eggart Helfer, Washington State

2021

No class named

2022

Tanya Hughes, Arizona Curley Culp, Arizona State Layshia Clarendon, California Jenny Simpson, Colorado English Gardner, Oregon Steven Jackson, Oregon State Tony Azevedo, Stanford Jackie Joyner-Kersee, UCLA John Naber, USC Tom Chambers, Utah Tina Frimpong Ellertson, Washington Drew Bledsoe, Washington State